



### ABOUT US

Sailun offers a complete lineup of business solutions with unsurpassed product and unmatched customer experience in the value tire segment. We are the undisputed leader in the value tier. Our products are available in over 135 countries globally and we are ranked the twelfth largest tire manufacturer. With best-in-class warranties and support you can be sure you're getting excellent value and a product you can be confident in. We're a different kind of tire company:

- North American based engineering, testing and research and development makes us a leader in product development for exceptional performance in every application and multi-compounds
- Advanced product development and engineering improvement through dedicated Sailun-owned and operated manufacturing and research and development facilities.
- Delivering value-based tire brands by ensuring cost containment through true vertical integration
- North American Sales and Marketing support with a strong foundation of supply chain excellence
- Proven track record of quality products developed under multiple commercial tire brands
- We stand behind our engineering and quality with best-in-class warranties and support

#### FOCUSED ON WHAT MATTERS TO YOU

Sailun is devoted to manufacturing commercial truck tires that provide you with unsurpassed value and savings. As a global leader in the value tier, this allows our tire brands to focus on improving your bottom line without sacrificing the quality, service and support that your business demands. Our trusted products are designed and tested in North America for North America.

### **CONTENTS**

06	S605 EFT	PREMIUM LINE-HAUL STEER
08	S606 EFT	PREMIUM STEER ALL-POSITION
10	S665 EFT	STEER/ALL-POSITION
12	S637	REGIONAL ALL-POSITION
14	S637SP	REGIONAL ALL-POSITION
16	S668 EFT	REGIONAL ALL-POSITION
18	S622	PREMIUM LINE-HAUL TRAILER
20	S637T	HD ST TRAILER
22	S624 EFT	PREMIUM LINE-HAUL TRAILER
24	S638	PREMIUM URBAN TRANSIT
26	S696 EFT	ULTRA-WIDE BASE TRAILER
28	\$705 EFT	ULTRA-WIDE BASE DRIVE
<i>30</i>	SDL70 EFT	PREMIUM DEEP CLOSED SHOULDER DRIVE
<i>32</i>	S768 EFT	CLOSED SHOULDER DRIVE
34	S757	SUPER REGIONAL ALL WEATHER DRIVE
<i>3</i> 6	S753 EFT	OPEN SHOULDER DRIVE
<i>3</i> 8	SW01	ALL SEASON PREMIUM REGIONAL DRIVE
40	S740	PREMIUM REGIONAL DRIVE
42	S737SP	REGIONAL DRIVE
44	S759	PREMIUM REGIONAL DRIVE
46	S811	MIXED SERVICE ALL-POSITION
48	S815	MIXED SERVICE ALL-POSITION
<i>50</i>	S817	MIXED SERVICE ALL-POSITION
<i>52</i>	S826	MIXED SERVICE WIDE BASE
54	S825	MIXED SERVICE WIDE BASE
56	S758	ON/OFF-ROAD TRACTION
<i>5</i> 8	S917	ON/OFF-ROAD TRACTION
60	SDM80	MIXED SERVICE DRIVE

# SAILUN EFT PROGRAM



#### **SmartWay® Verified Technologies Low Rolling Resistance Tires**



EPA has demonstrated that certain low rolling resistance (LRR) tires and retread technologies can reduce both costs and emissions for long-haul class 8 tractor-trailers by 3% or more.[1]

Sailun is proud to introduce the S605 EFT, S606 EFT, S665 EFT, S668 EFT, S624 EFT, S696 EFT, S768 EFT, SDL70 EFT, S753 EFT and the S705 EFT as SmartWay® Verified Low Rolling Resistance tires. At Sailun, the EFT program is our ongoing commitment to the environment and to our customers to deliver more for your investment while minimizing environmental impacts.

#### EPA SMARTWAY® VERIFIED TECHNOLOGIES

SmartWay® Verified Technologies, developed by the United States Environmental Protection Agency, is a public/private collaboration between the USEPA and the freight transportation industry that helps freight shippers, carriers, and logistics companies improve fuel-efficiency and save money.

[1] http://www.epa.gov/smartway/forpartners/technology.htm

#### **ADVANCED COMPOUND TECHNOLOGY**

#### **Introducing Advanced Compound Technology**

Sailun's advanced compound technology uses a manufacturing process of mixing in a fluid state, which allows components to be mixed more evenly and optimally. This Advanced Compound Technology (ACT) in Sailun Tires enables us to optimize certain aspects of: Rolling Resistance/Fuel Economy, Mileage, and Traction without compromise to any of the attributes. Advanced Compound

Technology also delivers important sustainability benefits through a more energy efficient mixing process during production. The practical uses mean Sailun Tires using advanced compound technology are effective in both improving battery life in electric powered vehicles and reducing fuel consumption in diesel powered vehicles.



### SIZE CHART

			LON	G HAUI	_ EFT				REGIONAL						MIXI	ED SER	VICE		ON	/OFF-RO	DAD					
	LHS	C	SD	SSD	TF	RL	SST	STR	STR/ AP	AP/1	ΓRL	AP/ TRL	DRV		DRV A/S	S	08	SD		AP			WIDE BASE		DRIVE	
SIZES	S605 EFT	S768 EFT	SDL70 EFT	S705 EFT	S622	S624 EFT	S696 EFT	S606 EFT	S665 EFT	S637 S637T^	S637 SP	S668 EFT	S737 SP	S757	S740	SW01	S759	S753 EFT	S811	S815	S817	S825	S826	S758	S917	SDM80
ST235/80R16										G^																
ST235/85R16										G^																
215/75R17.5										Н	Н		Н													
235/75R17.5										Н																
245/70R17.5										J																
225/70R19.5										G	G		G		G		G									
245/70R19.5										Н	Н		Н		Н		Н									
265/70R19.5										Н																
9.00R20 (SET)																			Н							
10.00R20 (SET)																			J							
11.00R20 (SET)																			J							
10R22.5										G								G*								
11R22.5	Н	Н	Н			G		Н	Н			Н		Н		Н		Н	Н		Н			Н	Н	Н
12R22.5								Н*												Н					J	
295/80R22.5								H*																	<u> </u>	
315/80R22.5								J*													L				<u> </u>	L
295/75R22.5	Н	G	Н			G		G	G			G		Н		Н		G							<u> </u>	
255/70R22.5					Н					Н		Н						H*			Н					
275/70R22.5								-		J											J					
385/65R22.5																							L			
425/65R22.5																							L			
445/65R22.5							<u> </u>															L				
445/50R22.5				L			L																		<u> </u>	
12.00R24 (SET)	<u> </u>	l						<u> </u>				<u> </u>													L	
11R24.5	Н	Н	Н			G		Н	Н			Н		Н		Н		Н	Н		Н			Н	Н	
285/75R24.5 * Denotes non-EF	Н	G	G	<u></u>		G		G	G									G							Ь	











PREMIUM LINE-HAUL STEER

The S605 EFT is Sailun's premium line-haul steer tire, featuring a decoupling groove and five wide ribs for a stable ride at all speeds. Stone ejectors minimize tire damage, while extra-wide grooves and S-sipes improve traction for excellent hydroplaning resistance.

#### **FEATURES & BENEFITS:**

- Decoupling groove helps to minimize irregular wear.
- S-sipes improve traction in wet conditions and dissipate heat for prolonged tread life.
- Unique tread wall bite edges reduce irregular wear and improve traction.
- Stone ejectors protect tire from stone drilling.
- Smartway Verified for lower rolling resistance and improved fuel efficiency on highways.



- LINE-HAUL TRUCKS
- INTRASTATE AND INTERSTATE BUSES
- REGIONAL TRUCKS







Code	Size	LI / SR	PR	T.D.	RIM	O.D.	S.W.	S.L.R.	LCCx1	LCCx2	A.P.
8200180	11R22.5	146/143 M	16	18	8.25	41.3	10.9	19.3	6,610	6,005	120
8200182	11R24.5	149/146 M	16	18	8.25	43.4	10.9	20.3	7,160	6,610	120
8200184	295/75R22.5	146/143 M	16	18	9.00	40.0	11.7	18.7	6,610	6,005	120
8200186	285/75R24.5	147/144M	16	18	8.25	41.3	11.1	19.4	6,780	6,175	120

The S605 EFT is Sailun's premium line-haul steer tire. Uniformity istested on every tire at the factory to ensure maximum ride comfort and performance.

#### WARRANTY

All Sailun products are covered by an industry leading new 8 year warranty.

#### RETREADABILITY

Three Recap Casing Warranty with a Casing Retread Allowance.

\*See Sailun Medium Radial Truck Tire Limited Warranty for complete details.


#### **COMPETITIVE PRODUCTS**

Goodyear G399A, Bridgestone R283 Ecopia


S-sipes improve traction in wet conditions and dissipate heat for prolonged tread life.



Stone ejectors protect tire from stone drilling.



Decoupling groove helps to minimize irregular wear.









### **5606 EFT**

#### PREMIUM STEER ALL-POSITION


The S606 EFT is Sailun's premium steer tire, providing superior service for both Metro/Urban deliveries. This tire features extra wide shoulders with built-in sipes for excellent stability and traction under all weather conditions. An extra deep 21/32" tread depth ensures the S606 EFT delivers exceptional mileage, while an interlocking symmetrical tread block design promotes even wear and a square footprint.

#### **FEATURES & BENEFITS:**

- Wide footprint and square shoulder design for improved stability and mileage.
- Extra deep tread pattern (21/32") with special compound for extended
- Multi-sipes improve traction in wet conditions and dissipate heat for prolonged tread life.
- Unique tread wall grooves help reduce irregular wear and improve
- Stone ejectors protect tire from stone drilling.
- Smartway Verified for lower rolling resistance and improved fuel efficiency on highways.

- INTRASTATE AND INTERSTATE BUSES
- REGIONAL TRUCKS
- PICKUP AND DELIVERY TRUCKS
- TRACTOR TRAILERS













Code	Size	LI/SR	PR	T.D.	RIM	O.D.	S.W.	S.L.R.	LCCx1	LCCx2	A.P.
5543001	11R22.5	146/143 M	16	21	8.25	41.6	10.9	19.4	6,610	6,005	120
5542984	11R24.5	149/146 M	16	21	8.25	43.6	10.9	20.4	7,160	6,610	120
8245141*	12R22.5*	152/148 M	16	21	9.00	42.7	12.1	19.9	7,830	6,940	123
1001398	295/75R22.5	144/141 L	14	21	9.00	39.9	11.7	18.8	6,175	5,675	110
1001400	285/75R24.5	144/141 L	14	21	8.25	41.3	11.1	19.5	6,175	5,675	110
8255184*	295/80R22.5*	152/148 M	16	21	9.00	41.1	11.6	19.4	7,830	6,940	123
8244197	315/80R22.5*	156/150 L	18	20	9.00	42.6	12.3	19.8	8,820	7,385	123

<sup>\*</sup> Non-EFT Tire

Every Sailun S606 EFT premium steer all-position tire is tested for uniformity at the factory to ensure maximum ride comfort and quality performance.

#### WARRANTY

All Sailun products are covered by an industry leading new 8 year warranty.

#### RETREADABILITY

Three Recap Casing Warranty with a Casing Retread Allowance.

\*See Sailun Medium Radial Truck Tire Limited Warranty for complete details.

#### **COMPETITIVE PRODUCTS**

Bridgestone R268 Ecopia, Goodyear Fuel Max RSA/ Endurance RSA

Multi-sipes improve traction in wet conditions and dissipate heat for prolonged tread life.



Stone ejectors protect tire from stone drilling.



Wide footprint and square shoulder design for improved stability and mileage.











#### STEER/ALL-POSITION

The Sailun S665 EFT is an all-position radial truck tire optimized for steer axles. This tire is engineered for use in regional, interstate and metro applications on a large array of vehicle platforms.

#### **FEATURES & BENEFITS:**

- · Micro-sipes within groove walls for enhanced traction in all weather conditions.
- Variable tread angles for self-cleaning and stone ejection.
- Reinforced sidewall for increased tread life.
- Smartway Verified for lower rolling resistance and improved fuel efficiency on highways.

- INTRASTATE AND INTERSTATE BUSES
- REGIONAL TRUCKS
- FREIGHT TRUCKS
- LOCAL BUSES
- PICK-UP AND DELIVERY TRUCKS













Code	Size	LI / SR	PR	T.D.	RIM	O.D.	S.W.	S.L.R.	LCCx1	LCCx2	A.P.
5540148	11R22.5	146/143 M	16	18	8.25	41.5	10.9	19.3	6,610	6,005	120
5540151	11R24.5	149/146 M	16	18	8.25	43.5	10.9	20.3	7,160	6,610	120
5540149	295/75R22.5	144/141 M	14	18	9.00	39.9	11.7	19.4	6,175	5,675	110
5540152	285/75R24.5	144/141 M	14	18	8.25	41.3	11.1	18.7	6,175	5,675	110

Every Sailun S665 tire is tested for uniformity at the factory to ensure maximum ride comfort and quality performance.

#### **WARRANTY**

All Sailun products are covered by an industry leading new 8 year warranty.

#### RETREADABILITY


Three Recap Casing Warranty with a Casing Retread Allowance.

\*See Sailun Medium Radial Truck Tire Limited Warranty for complete details.


#### **COMPETITIVE PRODUCTS**

Bridgestone R250ED, Sumitomo ST727

Micro-sipes within groove walls for enhanced traction in all weather conditions.



Variable tread angles for self-cleaning and stone ejection.



Reinforced sidewall for increased tread life.







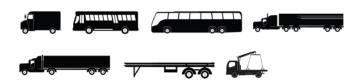


The S637 is a versatile regional all-position tire, featuring five extra-wide ribs for exceptional stability at all speeds. An extra-wide solid shoulder resists damage caused by high-scrub applications, while a mirrored tread design ensures even wear. Wide grooves are designed for hydroplaning resistance, while a long-life rubber compound is engineered for extended tread life.

#### **FEATURES & BENEFITS:**

- Multi-sipes improve traction in wet conditions and dissipate heat for
- Shallow tread designed to reduced rolling resistance for improved
- Unique tread wall grooves help reduce irregular wear and improve traction.

- PICKUP AND DELIVERY TRUCKS
- REGIONAL TRUCKS
- LINE-HAUL TRUCKS
- REGIONAL TRAILERS
- LOW PLATFORM TRAILERS





Code	Size	LI / SR	PR	T.D.	RIM	O.D.	S.W.	S.L.R.	LCCx1	LCCx2	A.P.
8244381	235/75R17.5	143/141 L	16	17	6.75	31.6	8.9	14.7	6,005	5,675	125
5547971	245/70R17.5	143/141 K	18	17	6.75	31.1	9.7	14.7	6,005	5,675	125
8244332	265/70R19.5	140/138 M	16	18	7.50	34.2	10.2	15.8	5,510	5,205	112
1001468	10R22.5	141/139 M	14	18	7.50	40.1	10.0	18.7	5,675	5,355	115
8254389	255/70R22.5	140/137 M	16	18	7.50	36.7	9.7	17.1	5,510	5,070	116
5547976	275/70R22.5	148/145 M	18	19	8.25	37.9	10.7	17.6	6,940	6,395	130

Every Sailun S637 regional all-position tire is tested for uniformity at the factory to ensure maximum ride comfort and quality performance.

#### WARRANTY

All Sailun products are covered by an industry leading new 8 year warranty.

#### RETREADABILITY

Three Recap Casing Warranty with a Casing Retread Allowance.

\*See Sailun Medium Radial Truck Tire Limited Warranty for complete details.

#### **COMPETITIVE PRODUCTS**

Bridgestone R238, Sumitomo ST718

Multi-sipes improve traction in wet conditions and dissipate heat for prolonged tread life.



Five rib design for improved stability.



Tread pattern designed to reduced rolling resistance for improved fuel economy.







## REGIONAL ALL-POSITION

The S637SP is a versatile regional all-position tire featuring all of the same attributes as the S637 for stability, scrub resistance and wear. To further extend tire life and improve retreadability, the S637SP is enhanced with sidewall protection ribs to withstand curb abrasion and sidewall cuts common in the Last Mile Delivery segment.

#### **FEATURES & BENEFITS:**

- Multi-sipes improve traction in wet conditions and dissipate heat for prolonged tread life.
- Shallow tread designed to reduced rolling resistance for improved fuel economy.
- Unique tread wall grooves help reduce irregular wear and improve
- · Sidewall protector ribs offer curb abrasion resistance

- PICKUP AND DELIVERY TRUCKS
- · REGIONAL TRUCKS
- REGIONAL TRAILERS
- · LOW PLATFORM TRAILERS
- RECREATIONAL VEHICLES
- · TOW TRUCKS















Code	Size	LI / SR	PR	T.D.	RIM	O.D.	S.W.	S.L.R.	LCCx1	LCCx2	A.P.
5548284	215/75R17.5	128/126 L*	16	16	6.00	30.4	8.1	14.2	3,970	3,750	110
5548284	215/75R17.5	135/133 L**	16	16	6.00	30.4	8.1	14.2	4,805	4,540	120
5548285	225/70R19.5	128/126 N	14	16	6.75	32.0	8.6	14.9	3,970	3,750	110
5548286	245/70R19.5	136/134 N	16	16	7.50	33.0	9.8	15.4	4,940	4,675	120

<sup>\*</sup>as specified in ETRTO for all positions \*\* for trailer applications only

Every Sailun S637SP regional allposition tire is tested for uniformity at the factory to ensure maximum ride comfort and quality performance.

#### WARRANTY

All Sailun products are covered by an industry leading new 8 year warranty.

#### RETREADABILITY

Three Recap Casing Warranty with a Casing Retread Allowance.

\*See Sailun Medium Radial Truck Tire Limited Warranty for complete details.

#### COMPETITIVE **PRODUCTS**

Bridgestone R238, Sumitomo ST718


Sidewall protector ribs offer curb abrasion resistance.



Unique tread wall grooves help reduce irregular wear and improve traction.



Tread pattern designed to reduced rolling resistance for improved fuel economy.









#### REGIONAL ALL-POSITION

The Sailun S668 EFT is a regional radial tire designed for all positions. The S668 EFT features contoured shoulders to deliver exceptional service life in the most extreme high scrub trailer applications. The contoured shoulders make the S668 EFT ideal for use on multiaxle and spread-axle trailers. This tire is engineered with our most durable rubber compound to resist lateral scrubbing throughout the service life.

#### **FEATURES & BENEFITS:**

- 5-Rib tread pattern promotes stable on road performance and even tread wear.
- Solid shoulder design promotes lateral stability for all positions.
- Stone ejectors protect tire against stone drilling.
- Wide tread footprint maximizes tread life.

- PICK-UP AND DELIVERY TRAILERS
- REGIONAL TRAILERS
- MULTI-AXLE TRAILERS
- SPREAD-AXLE TRAILERS







Code	Size	LI / SR	PR	T.D.	RIM	O.D.	S.W.	S.L.R.	LCCx1	LCCx2	A.P.
4120821	11R22.5	146/143 M	16	16	8.25	41.5	11.0	19.0	6,610	6,005	120
4120824	11R24.5	149/146 M	16	16	8.25	43.5	11.0	20.0	7,160	6,610	120
5543368	255/70R22.5*	140/137 L	16	16	7.50	36.6	10.0	17.1	5,510	5,070	120
4120833	295/75R22.5	146/143 M	16	16	9.00	39.9	11.7	19.0	6,610	6,005	120

<sup>\*</sup> Non-EFT Tire

Every Sailun S668 EFT tire is tested for uniformity at the factory to ensure maximum ride comfort and quality performance.

#### WARRANTY

All Sailun products are covered by an industry leading new 8 year warranty.

#### RETREADABILITY

Three Recap Casing Warranty with a Casing Retread Allowance. \*See Sailun Medium Radial Truck Tire Limited Warranty for complete details.

#### COMPETITIVE **PRODUCTS**

Bridgestone R196

5-Rib tread pattern promotes stable road performance and even wear.



Contoured solid shoulder for high scrub applications.



Stone ejectors protect tire against stone drilling.









The S622 EFT is a premium free-rolling position trailer tire. The tread pattern features a decoupling groove to resist irregular wear and wide ribs to prevent damage caused by high-scrub applications. The S622 EFT is also a low-rolling resistance tire designed to maximize your mileage and fuel economy.

#### **FEATURES & BENEFITS:**

- Decoupling grooves help minimize irregular wear.
- V-sipes improve traction in wet conditions and dissipate heat for prolonged tread life.
- Main groove stone ejectors protect tire against stone drilling.
- 5 full depth grooves for excellent traction in wet and dry conditions.



#### **APPLICATIONS:**

• TANDEM TRAILERS



Code	Size	LI/SR	PR	T.D.	RIM	O.D.	S.W.	S.L.R.	LCCx1	LCCx2	A.P.
8245385	255/70R22.5	140/137 L	16	14	7.50	36.5	9.7	17.0	5,510	5,070	120

Sailun technology and quality of the S622 EFT has been approved for use on EPA Smartway certified equipment.

#### WARRANTY

All Sailun products are covered by an industry leading new 8 year warranty.

#### RETREADABILITY

Three Recap Casing Warranty with a Casing Retread Allowance.

#### COMPETITIVE **PRODUCTS**

Bridgestone R197 Ecopia, Goodyear G316


V-sipes improve traction in wet conditions and dissipate heat for prolonged tread life



Main groove stone ejectors protect tire against stone drilling



5 full-depth grooves for excellent traction in wet and dry conditions







### **637T**

HD ST TRAILER

The Sailun S637T is an all-steel highway rib tire designed to provide the ultimate in performance for trailer applications. The heavy duty all steel construction delivers low rolling resistance, superior strength and durability while providing sure-footing and straight tracking. The S637T is perfect for all high load capacity trailer applications.

#### **FEATURES & BENEFITS:**

- All steel construction for maximum strength and load capacity.
- Multi-sipes improve traction in wet conditions and dissipate heat for prolonged tread life.
- Five rib design for improved stability.
- Solid shoulder to resist irregular wear and improve fuel efficiency.



- RV TRAILERS
- 5TH WHEEL TRAILERS
- UTILITY TRAILERS
- BOAT TRAILERS



Code	Size	LI / SR	PR	T.D.	RIM	O.D.	S.W.	S.L.R.	LCCx1	LCCx2	A.P.
4120722	ST225/75R15*	121/118 M	12	10	6.00	28.3	8.8	13.2	3,200	2,910	95
4122464	ST235/80R16*	130/126M	16	10	6.50	30.8	9.3	13.9	4,190	3,750	120
4122465	ST235/85R16*	133/128M	16	12	6.50	31.7	9.3	14.3	4,540	3,970	120

<sup>\*</sup> All steel construction specifically designed for Trailer application only. Requires special high load capacity wheel. Consult wheel manufacturer for proper application.

Every Sailun S637T all steel highway tire is tested for uniformity at the factory to ensure maximum ride comfort and quality performance.

#### **WARRANTY**

All Sailun products are covered by an industry leading new 8 year warranty.

#### RETREADABILITY

Three Recap Casing Warranty with a Casing Retread Allowance.

\*See Sailun Medium Radial Truck Tire Limited Warranty for complete details.

#### **COMPETITIVE PRODUCTS**

Duraturn DT23, Supermax HA4, Hercules H-901ST

Multi-sipes improve traction in wet conditions and dissipate heat for prolonged tread life.



All steel construction for maximum strength and load capacity.



Five rib design for improved stability.









#### PREMIUM LINE-HAUL TRAILER

The S624 EFT is a premium free-rolling position trailer tire for on highway applications. The tread pattern features a decoupling groove to resist irregular wear. The rib pattern promotes long even wear and low rolling resistance. The S624 EFT utilizes new Advanced Compound Technology tread compound. Advanced Compound Technology is produced by mixing in a fluid state for the best compound dispersion. The benefit of Advanced Compound Technology is maximized mileage, wet traction and rolling resistance without compromise.

#### **FEATURES & BENEFITS:**

- Decoupling grooves help minimize irregular wear.
- Micro-sipes improve traction in wet conditions and dissipate heat for prolonged tread life.
- Advanced Compound Technology for maximum mileage, wet traction and rolling resistance
- · Smartway verified

#### **APPLICATIONS:**

TANDEM TRAILERS





Code	Size	LI / SR	PR	T.D.	RIM	O.D.	S.W.	S.L.R.	LCCx1	LCCx2	A.P.
9630534	11R22.5	144/142 M	14	12	8.25	41.5	11.0	19.3	6,175	5,840	105
9630535	11R24.5	146/143 M	14	12	8.25	43.5	11.0	20.3	6,610	6,005	105
9630536	295/75R22.5	144/141 M	14	12	9.00	39.9	11.7	18.7	6,175	5,675	110
9630537	285/75R24.5	144/141 M	14	12	8.25	41.3	11.1	19.4	6,175	5,675	110

Sailun technology and quality of the S624 EFT will be approved for Smartway once verified by the U.S. EPA.

#### WARRANTY

All Sailun products are covered by an industry leading new 8 year warranty.


#### RETREADABILITY

Three Recap Casing Warranty with a Casing Retread Allowance.


#### **COMPETITIVE PRODUCTS**

Bridgestone R197 Ecopia, Goodyear G316


Decoupling groove helps to minimize irregular wear



Micro-sipes improve traction in wet conditions and dissipate heat for prolonged tread life



Shallow five-rib design and Advanced Compound Technology for low rolling resistance









### S638 CONVOY

#### PREMIUM URBAN TRANSIT

The S638 is a long wearing tire best suited for city transit buses. The wide shoulder rib is designed to stand up to lateral scrubbing. The 5/32° sidewall protection rib protects the casing from curb abrasion common in this application.

#### **FEATURES & BENEFITS:**

- · Suitable for all positions
- · Long wearing for low cost per mile
- Sidewall protection to resist curb scrubbing
- 3PMS Certified model for winter traction



- INTER-CITY TRANSIT BUSES
- TANDEM TRAILERS







Code	Size	LI/SR	PR	T.D.	RIM	O.D.	S.W.	S.L.R.	LCCx1	LCCx2	A.P.
1602453	305/70R22.5	153/150K	20	22	9.00	39.4	12.0	18.2	8,050	7,390	130

Factory testing for uniformity ensures maximum ride comfort and quality performance.

#### WARRANTY

All Sailun products are covered by an industry leading new 8 year warranty.

#### **COMPETITIVE PRODUCTS**

Bridgestone R192 Hankook SmartCity AU04

Sidewall protection to resist curb scrubbing.



Wide shoulder rib designed to stand up to lateral scrubbing.



Siping for added traction in wet and icy conditions



### SAILUN







#### ULTRA-WIDE BASE TRAILER

The S696-EFT is a long wearing 13/32nd tread depth tire designed for tandem trailer applications. The wide shoulder rib is designed to stand up to lateral scrubbing and resist irregular wear that is common in this application.

#### **FEATURES & BENEFITS:**

- Light weight to improve fuel economy
- Long wearing for low cost per mile
- Alternative low cost option for trade trailers
- Smartway Verified



#### **APPLICATIONS:**

- TANDEM TRAILERS
- TAG AXLE TRAILER



<del>/ □080</del>

Code	Size	LI/SR	PR	T.D.	RIM	O.D.	S.W.	S.L.R.	LCCx1	LCCx2	A.P.
5541470	445/50R22.5	161 M	20	13	14.00	40.0	17.5	18.8	10,200	-	120

Factory testing for uniformity ensures maximum ride comfort and quality performance.

#### **WARRANTY**

All Sailun products are covered by an industry leading new 8 year warranty.

#### **COMPETITIVE PRODUCTS**

Bridgestone Ecopia R135 (11/32nds), Hankook TL07 (17/32nds)

Wide Shoulder - provides stability in lateral scrub situations



Tread Sipes - Provide extra grip in wet conditions



Tread Void Area - Channel water in wet road conditions









#### ULTRA-WIDE BASE DRIVE

The S705-EFT is a long wearing 26/32nd tread depth tire designed for tandem truck applications. The wide shoulder is designed to stand up to lateral scrubbing and resist irregular wear that is common in this application.

#### **FEATURES & BENEFITS:**

- Light weight to improve fuel economy
- Long wearing for low cost per mile
- Alternative low cost option for trade trucks
- Smartway Verified



#### **APPLICATIONS:**

• TANDEM TRACTORS



Code	Size	LI/SR	PR	T.D.	RIM	O.D.	S.W.	S.L.R.	LCCx1	LCCx2	A.P.
5541472	445/50R22.5	161 L	20	26	14.00	40.3	17.5	18.9	10,200	-	120

Factory testing for uniformity ensures maximum ride comfort and quality performance.

#### WARRANTY

All Sailun products are covered by an industry leading new 8 year warranty.


#### **COMPETITIVE PRODUCTS**

Bridgestone Ecopia M835A (23/32nds), Hankook DL07 (28/32nds)

Solid shoulder resists lateral scrubbing in tandem drive axles.



Engineered tread design provides low rolling resistance and improved efficiency.



Zig-zag circumferential grooves provide additional biting edges for increased traction.



### SAILUN









#### PREMIUM DEEP CLOSED SHOULDER DRIVE

The SDL70 EFT is a premium closed shoulder drive tire designed with a 240 mm wide footprint and 30/32" tread depth to deliver maximum mileage, stabilty and ride comfort. The SDL70 EFT has "slim bead" technology incorporated to reduce rolling resistance and improve fuel economy. The SDL70 EFT utilizes new Advanced Compound Technology tread compound. Advanced Compound Technology is produced by mixing in a fluid state for the best compound dispersion. The benefit of Advanced Compound Technology is maximized mileage, wet traction and rolling resistance without compromise.

#### **FEATURES & BENEFITS:**

- Wide footprint and deep tread for extended mileage.
- Slim bead" for reduced rolling resistance.
- · Advanced Compound Technology for maximum mileage, wet traction and rolling resistance.
- 3 Peak Mountain Snowflake (3PMS) certification for severe winter service.

- REGIONAL TRUCKS
- LINE-HAUL TRUCKS







Code	Size	LI / SR	PR	T.D.	RIM	O.D.	S.W.	S.L.R.	LCCx1	LCCx2	A.P.
9630330	11R22.5	146/143 M	16	30	8.25	41.9	11.0	19.3	6,610	6,005	120
9630334	11R24.5	149/146 M	16	30	8.25	43.5	11.0	20.3	7,160	6,610	120
9630339	295/75R22.5	146/143 M	16	30	9.00	39.9	11.7	18.7	6,610	6,005	120
9630331	285/75R24.5	144/141 L	14	30	8.25	41.3	11.1	19.4	6,175	5,675	110

Sailun SDL7 EFT uses Advanced Compound Technology to optimize wet traction, mileage and rolling resistance.

#### WARRANTY

All Sailun products are covered by an industry leading new 8 year warranty.

#### RETREADABILITY

Three Recap Casing Warranty with a Casing Retread Allowance.

#### COMPETITIVE **PRODUCTS**

Bridgestone M726 ELA Doublecoin RLB400

Wide tread footprint.



Deep tread for extended mileage.



"Slim bead" for reduced rolling resistance.











#### CLOSED-SHOULDER DRIVE

The S768 EFT is a premium closed shoulder drive tire, designed with a wide shoulder featuring tapered lateral edges for enhanced lateral stability. The S768 EFT also features stone ejector buttons that reduce stone retention, and an extra-deep tread depth for enhanced tread life.

#### **FEATURES & BENEFITS:**

- Wide footprint and square shoulder design for improved stability and mileage.
- Extra deep tread pattern with special compound for extended tread life.
- Multi-sipes improve traction in wet conditions and dissipate heat for prolonged tread life.
- Stone ejectors protect tire from stone drilling.
- Smartway Verified for lower rolling resistance and improved fuel efficiency on highways.



- LINE-HAUL TRUCKS
- REGIONAL TRUCKS
- INTRASTATE AND INTERSTATE BUSES







Code	Size	LI / SR	PR	T.D.	RIM	O.D.	S.W.	S.L.R.	LCCx1	LCCx2	A.P.
5542986	11R22.5	146/143 M	16	25	8.25	41.8	10.9	19.5	6,610	6,005	120
5542988	11R24.5	149/146 M	16	25	8.25	43.9	10.9	20.5	7,160	6,610	120
8200196	295/75R22.5	144/141 L	14	25	9.00	40.5	11.7	18.7	6,175	5,675	110
8200195	285/75R24.5	144/141 L	14	25	8.25	41.9	11.1	19.6	6,175	5,675	110

The Sailun S768 EFT has been approved for use on EPA Smartway certified equipment with a superior 4 belt package casing provides durability and excellent retreadability.

#### **WARRANTY**

All Sailun products are covered by an industry leading new 8 year warranty.

#### RETREADABILITY


Three Recap Casing Warranty with a Casing Retread Allowance.

\*See Sailun Medium Radial Truck Tire Limited Warranty for complete details.


#### **COMPETITIVE PRODUCTS**

Bridgestone M710 Ecopia, Goodyear G362


Stone ejectors protect tire from stone drilling



Extra deep tread pattern with special compound for extended tread life



Multi-sipes improve traction in wet conditions and dissipate heat for prolonged tread life









#### SUPER REGIONAL ALL WEATHER DRIVE

The S757 represents a new generation of Sailun drive tires. The S757 is an all-weather drive tire engineered for traction and mileage in line-haul and regional service applications. The extra-wide footprint and solid shoulders improve stability and handling. The lug tread pattern and siping improves grip and the 4 zig-zag channels evacuate water away from the tread face. The S757's 26/32" tread depth provides long tread life and lower cost per mile.

#### **FEATURES & BENEFITS:**

- Extensive sipes improve traction in wet conditions and dissipate heat for prolonged tread life.
- Tie-bars on external lugs add rigidity to lugs to prevent irregular wear and improve stability.
- Extra-wide footprint promotes stability, improved handling, even treadwear, and long tread life.
- 3PMS certified for all weather conditions.

- REGIONAL TRUCKS
- PICK-UP AND DELIVERY TRUCKS
- LINE-HAUL TRUCKS









Code	Size	LI/SR	PR	T.D.	RIM	O.D.	S.W.	S.L.R.	LCCx1	LCCx2	A.P.
5542490	11R22.5	146/143 L	16	26	8.25	41.9	11.0	19.5	6,610	6,005	120
5543713	295/75R22.5	146/143 L	16	26	9.00	39.9	11.7	18.7	6,610	6,005	120
5542494	11R24.5	149/146 L	16	26	8.25	43.9	11.0	20.4	7,160	6,610	120

Every Sailun S757 super regional drive tire is tested for uniformity at the factory to ensure maximum ride comfort and quality performance.

#### WARRANTY

All Sailun products are covered by an industry leading new 8 year warranty.

#### RETREADABILITY

Three Recap Casing Warranty with a Casing Retread Allowance.

\*See Sailun Medium Radial Truck Tire Limited Warranty for complete details.

#### COMPETITIVE **PRODUCTS**

Bridgestone M760, Sumitomo ST948

Extra-wide footprint promotes stability, improved handling, even treadwear, and long tread life.



Extensive sipes improve traction in wet conditions and dissipate heat for prolonged tread life.



Tie-bars on shoulder lugs add rigidity to prevent irregular wear and improve stability.











#### OPEN SHOULDER DRIVE

The S753 EFT is a premium open shoulder drive, excellent for regional and pickup applications. Featuring a center interlocking tread block designed for improved stability, the S753 delivers exceptional tread life at 25/32"\* tread depth. \*Exception: 10R22.5, 255/70R22.5.

#### **FEATURES & BENEFITS:**

- Open shoulder design and tread grooves promote self-cleaning characteristics and improve traction.
- Central and edge siping for improved traction.
- Extra strong casing design for enhanced durability.
- Integrated central lugs for improved stability.
- Smartway Verified for lower rolling resistance and improved fuel efficiency on highways.

- PICKUP AND DELIVERY TRUCKS
- INTRASTATE AND INTERSTATE BUSES
- REGIONAL TRUCKS
- LINE-HAUL TRUCKS
- LOCAL BUSES
- DUMP TRUCKS











Code	Size	LI / SR	PR	T.D.	RIM	O.D.	S.W.	S.L.R.	LCCx1	LCCx2	A.P.
5543673	10R22.5*	141/139 M	14	23	7.50	40.6	10.0	18.7	5,675	5,355	115
5542971	11R22.5	146/143 M	16	25	8.25	41.8	10.9	19.5	6,610	6,005	120
5542987	11R24.5	149/146 M	16	25	8.25	43.9	10.9	20.5	7,160	6,610	120
5542386	255/70R22.5*	140/137 L	16	24	7.50	36.9	10.0	17.1	5,510	5,070	120
5540527	295/75R22.5	144/141 L	14	25	9.00	40.5	11.7	20.2	6,175	5,675	110
5540526	285/75R24.5	144/141 L	14	25	8.25	41.6	11.1	19.4	6,175	5,675	110

<sup>\*</sup> Size not Smartway Verified

The Sailun S753 EFT has been approved for use on EPA Smartway certified equipment with a superior 4 belt package casing provides durability and excellent

#### **WARRANTY**

All Sailun products are covered by an industry leading new 8 year warranty.

#### RETREADABILITY

Three Recap Casing Warranty with a Casing Retread Allowance.

\*See Sailun Medium Radial Truck Tire Limited Warranty for complete details.


### **COMPETITIVE PRODUCTS**

Bridgestone M711, Goodyear G182


# Central and edge siping for improved traction



Open shoulder design and tread grooves promote self-cleaning characteristics and improve traction



# Integrated central lugs for improved stability









# ALL SEASON PREMIUM REGIONAL DRIVE

The Sailun SWO1 is a premium regional and highway drive tire designed for four season traction. This versatile tire is ideal for all weather conditions and features an aggressive symmetrical tread design for exceptional traction in mud, snow and ice conditions.

#### **FEATURES & BENEFITS:**

- 3 Peak Mountain Snowflake (3PMSF) certification for severe winter service.
- Extensive sipes in tread pattern for exceptional mud, snow and
- Aggressive tread blocks for outstanding snow and mud handling.
- Tread pattern promotes self-cleaning and resists stone drilling.

- REGIONAL TRUCKS
- LINE-HAUL TRUCKS
- PICK-UP AND DELIVERY TRUCKS
- DUMP TRUCKS
- MIX CONCRETE TRUCKS
- REFUSE TRUCKS
- COLD WEATHER CONDITIONS













Code	Size	LI/SR	PR	T.D.	RIM	O.D.	S.W.	S.L.R.	LCCx1	LCCx2	A.P.
5540969	11R22.5	146/143 L	16	27	8.25	41.9	11.0	19.3	6,610	6,005	120
5544201	295/75R22.5	146/143 L	16	27	9.00	39.9	11.7	18.7	6,610	6,005	120
5542068	11R24.5	149/146 L	16	27	8.25	43.9	11.0	20.2	7,160	6,610	120

Every Sailun SW01 tire is tested for uniformity at the factory to ensure maximum ride comfort and quality performance.

# WARRANTY

All Sailun products are covered by an industry leading new 8 year warranty.

#### RETREADABILITY

Three Recap Casing Warranty with a Casing Retread Allowance. \*See Sailun Medium Radial Truck Tire Limited Warranty for complete details.

#### **COMPETITIVE PRODUCTS**

Aeolus ADW81


Extensive sipes in tread pattern for exceptional mud, snow and ice traction.



Aggressive tread blocks for outstanding snow and mud handling.



Tread pattern promotes self-cleaning and resists stone drilling.









# PREMIUM REGIONAL DRIVE

The Sailun S740 is a premium regional drive tire designed with four season traction in mind. This tire is ideal for severe wet, mud, snow and ice conditions because of the enhanced siped tread pattern. The S740 will provide outstanding handling and stability in the most demanding winter driving conditions.

# **FEATURES & BENEFITS:**

- Extensive sipes in tread pattern for exceptional ice and snow traction.
- Aggressive tread blocks for outstanding snow and mud handling.
- Open tread pattern cleans out well in snow and mud conditions.
- 3 Peak Mountain Snowflake denotes a true winter tire.

- REGIONAL TRUCKS
- PICK-UP AND DELIVERY TRUCKS
- TOW TRUCKS
- COLD WEATHER CONDITIONS







Code	Size	LI / SR	PR	T.D.	RIM	O.D.	S.W.	S.L.R.	LCCx1	LCCx2	A.P.
5541271	225/70R19.5	128/126 M	14	21	6.75	32.2	8.9	15.4	3,970	3,750	110
5541270	245/70R19.5	135/133 L	16	21	7.50	33.3	9.8	15.4	4,805	4,540	125

The Sailun S740 premium regional drive tire is one of the first light commercial truck tires to receive the 3 Peak Mountain Snowflake (3PMSF) certification.

#### WARRANTY

All Sailun products are covered by an industry leading new 8 year warranty.

#### RETREADABILITY

Three Recap Casing Warranty with a Casing Retread Allowance.

\*See Sailun Medium Radial Truck Tire Limited Warranty for complete details.

### COMPETITIVE **PRODUCTS**

Bridgestone M729F, Bridgestone M724F, Goodyear G622 RSD

Extensive sipes in tread pattern for exceptional ice and snow traction



Aggressive tread blocks for outstanding snow and mud handling



Open tread pattern cleans out well in snow and mud conditions









# REGIONAL DRIVE

The S737SP is a regional pickup and delivery drive tire, enhanced to extend tire life and improve retreadability with sidewall protection ribs that withstand curb abrasion and sidewall cuts common in the Last Mile Delivery segment. Certified with the three-peak mountain snowflake (3PMS) symbol, the S737SP meets the industry's severe snow service requirements ensuring year-round traction in all weather conditions.

# **FEATURES & BENEFITS:**

- Integrated tie bars reduce irregular wear and promote increased stability.
- Angled lug and siping design improves overall traction and wet grip.
- 3 Peak Mountain Snowflake denotes a true winter tire.
- Sidewall protector ribs offer curb abrasion resistance

- PICKUP AND DELIVERY TRUCKS
- REGIONAL TRUCKS
- TOW TRUCKS









Code	Size	LI / SR	PR	T.D.	RIM	O.D.	S.W.	S.L.R.	LCCx1	LCCx2	A.P.
5548287	215/75R17.5	135/133 L	16	19	6.00	30.5	8.1	14.1	4,805	4,540	120
5548288	225/70R19.5	128/126 N	14	20	6.75	32.2	8.6	15.0	3,970	3,750	110
5548289	245/70R19.5	136/134 M	16	21	7.50	33.4	9.6	15.5	4,940	4,675	120

Every Sailun S737SP tire is tested for uniformity at the factory to ensure maximum ride comfort and quality performance.

# WARRANTY

All Sailun products are covered by an industry leading new 8 year warranty.

#### RETREADABILITY

Three Recap Casing Warranty with a Casing Retread Allowance.

\*See Sailun Medium Radial Truck Tire Limited Warranty for complete details.

### COMPETITIVE **PRODUCTS**

Bridgestone M729F, Sumitomo ST918

Sidewall protector ribs offer curb abrasion resistance.



Angled lug and siping design improves overall traction and wet grip.



Integrated tie bars reduce irregular wear and promote increased stability.









The Sailun S759 is a premium regional drive tire designed for superior on and off road performance. The open shoulder siped block design in conjunction with the zigzag lugs provide all the traction required for any weather or road condition. The S759 will provide outstanding handling and stability in the most demanding winter driving conditions.

#### **FEATURES & BENEFITS:**

- Shoulder block sipes for enhanced ice and snow traction.
- · Aggressive tread blocks for outstanding snow and mud handling.
- Open tread pattern cleans out well in snow and mud conditions.
- 3 Peak Mountain Snowflake denotes a true winter tire.



- REGIONAL TRUCKS
- PICK-UP AND DELIVERY TRUCKS
- TOW TRUCKS
- COLD WEATHER CONDITIONS







Code	Size	LI / SR	PR	T.D.	RIM	O.D.	S.W.	S.L.R.	LCCx1	LCCx2	A.P.
5547941	225/70R19.5	128/126 M	14	20	6.75	31.9	8.9	14.9	3,970	3,750	110
5547942	245/70R19.5	135/133 M	16	20	7.50	33.0	9.8	15.4	4,805	4,540	120

Factory testing for uniformity ensures maximum ride comfort and quality performance.

#### WARRANTY

All Sailun products are covered by an industry leading new 8 year warranty.

#### RETREADABILITY

Three Recap Casing Warranty with a Casing Retread Allowance. \*See Sailun Medium Radial Truck Tire Limited Warranty for complete details.

#### **COMPETITIVE PRODUCTS**

Continental HDR+ (18/32"), Bridgestone M704 (20/32"), Goodyear G622 (19/32")

Open tread pattern cleans out well in snow and mud conditions.



Aggressive tread blocks for outstanding snow and mud handling.



Shoulder block sipes for enhanced ice and snow traction.







# **S811**

# MIXED SERVICE ALL-POSITION

The Sailun S811 is an all-position rib suitable for both on and off-road applications. The S811 was engineered with extended tread life in mind, and designed to deliver class-leading cut and chip resistance.

#### **FEATURES & BENEFITS:**

- Four rib design with zigzag patterns for stone protection.
- Deep arrowhead shoulder grooves for maximum traction in rough terrain situations.
- Extra-deep tread design and unique compound for extended tread life.



- REGIONAL TRUCKS
- DUMP TRUCKS
- READY MIX TRUCKS
- REFUSE TRUCKS
- LOGGING TRUCKS









Code	Size	LI/SR	PR	T.D.	RIM	O.D.	S.W.	S.L.R.	LCCx1	LCCx2	A.P.
8245543	9.00R20 ^	144/142 K	16	19	7.00	36.5	10.0	18.8	6,175	5,840	130
8200006	10.00R20 ^	149/146 K	18	21	7.50	41.5	11.0	19.1	7,160	6,610	135
1000645	11.00R20 ^	152/149 K	18	21	8.00	42.7	11.5	19.7	7,830	7,160	135
5543035	11R22.5	148/145 M	16	20	8.25	41.5	11.0	19.3	6,940	6,395	120
5543037	11R24.5	149/146 L	16	21	8.25	43.5	11.0	20.3	7,160	6,610	120

<sup>^</sup> Denotes Tube Type

Sailun S811 offers a specially formulated tread compound and deeper tread depth for improved tread life ideally suited for off-road and construction applications.

#### WARRANTY

All Sailun products are covered by an industry leading new 8 year warranty.

#### RETREADABILITY


Three Recap Casing Warranty with a Casing Retread Allowance.

\*See Sailun Medium Radial Truck Tire Limited Warranty for complete details.

### **COMPETITIVE PRODUCTS**

Bridgestone M853

Four rib design with zigzag patterns for stone protection.



Deep arrowhead shoulder grooves for maximum traction in rough terrain situations.



Extra-deep tread design and unique compound for extended tread life.



# SAILUN



# **5815**

# MIXED SERVICE ALL-POSITION

The S815 is a mixed service tread featuring a chipresistant compound ideally suited for off-road and construction applications. A zigzag tread pattern design reduces stone retention, while maximizing traction under all applications. Sidewall protectors are engineered to provide an enhanced level of protection to the casing.

#### **FEATURES & BENEFITS:**

- Large deep shoulder grooves for improved traction and heat dissipation.
- Interlocking ribs promote improved stability and smoother wear.
- Wide footprint and unique shoulder design for improved stability.
- Specially formulated compound and deep tread depth for improved tread life.
- Stone ejectors protect tire from stone drilling.



- DUMP TRUCKS
- MIX CONCRETE TRUCKS
- REGIONAL TRUCKS
- REGIONAL TRAILERS
- MULTI-AXLE TRAILERS
- SPREAD-AXLE TRAILERS
- DUMP TRAILERS











Code	Size	LI/SR	PR	T.D.	RIM	O.D.	S.W.	S.L.R.	LCCx1	LCCx2	A.P.
8200222	12R22.5	152/148 L	16	21	9.00	42.9	11.8	19.9	7,830	6,940	123

Sailun S815 offers a specially formulated tread compound and deeper tread depth for improved tread life ideally suited for off-road and construction applications.

#### WARRANTY

All Sailun products are covered by an industry leading new 8 year warranty.

#### RETREADABILITY


Three Recap Casing Warranty with a Casing Retread Allowance.

\*See Sailun Medium Radial Truck Tire Limited Warranty for complete details.


#### COMPETITIVE **PRODUCTS**

Bridgestone M853

Large, deep shoulder grooves for improved traction and heat dissipation.



Interlocking lugs promote improved stability and smoother wear.



Specially formulated compound and deep tread depth for improved tread life.







# **S817**

# MIXED SERVICE ALL-POSITION

The S817 is a mixed service all-position design featuring a chip and cut resistant compound ideally suited for off-road and construction applications. The tread void opening and groove angles reduce stone retention, while maximizing stability. The tread to void ratio optimizes both traction and mileage these applications require.

# **FEATURES & BENEFITS:**

- Solid shoulder for scrub resistance.
- Interlocking ribs promote smooth wear and extend mileage.
- Wide footprint and unique shoulder design for improved stability.
- Optimized tread void angle to reduce stone retention.
- Specially formulated compound for cut/chip resistance.

- DUMP TRUCKS
- MIX CONCRETE TRUCKS
- REGIONAL TRUCKS
- REGIONAL TRAILERS
- MULTI-AXLE TRAILERS
- SPREAD-AXLE TRAILERS
- DUMP TRAILERS











Code	Size	LI / SR	PR	T.D.	RIM	O.D.	S.W.	S.L.R.	LCCx1	LCCx2	A.P.
5548254	11R22.5	146/143 L	16	21	8.25	41.7	11.0	19.3	6,610	6,005	120
5548255	11R24.5	149/146 L	16	21	8.25	43.7	11.0	20.3	7,160	6,610	120
5548256	255/70R22.5	140/137 L	16	20	7.50	36.6	10.0	17.1	5,510	5,070	120
5548257	275/70R22.5	148/145 K	18	21	8.25	37.7	10.8	17.6	6,940	6,395	130
5548258	315/80R22.5	161/157 G	20	20	9.00	42.4	12.3	19.7	10,200	9,090	130

Every Sailun S817 tire is tested for uniformity at the factory to ensure maximum ride comfort and quality performance.

# WARRANTY

All Sailun products are covered by an industry leading new 8 year warranty.

#### RETREADABILITY


Three Recap Casing Warranty with a Casing Retread Allowance.

\*See Sailun Medium Radial Truck Tire Limited Warranty for complete details.


### **COMPETITIVE PRODUCTS**

Bridgestone M853, Continental HSR3

Stone Ejectors to prevent stone retention and casing damage.



Tread design optimized for both traction and long life.



Wide shoulder construction to resist scrub wear.









The Sailun S826 wide base tire delivers exceptional performance in mixed service applications. The S826 is engineered with a 4-belt package to deliver superior resistance to shocks and penetrations. Its aggressive tread design provides excellent traction off-road and on. The S826 features wide circumferential grooves which deliver enhanced wet traction. The tread grooves are engineered with "stone ejectors" to prevent stone drilling for a long casing life and improved retreadability. The S826 is designed to handle severe service applications such as heavy construction, dump trucks, ready-mix trucks and regional trucks.

# **FEATURES & BENEFITS:**

- Interlocking lugs promote improved stability and smoother wear.
- Stone ejectors protect tire against stone drilling
- Wide footprint and unique shoulder design for improved stability.
- Specially formulated compound for improved tread life.

- DUMP TRUCKS
- REFUSE TRUCKS
- READY MIX TRUCKS
- REGIONAL TRUCKS











Code	Size	LI/SR	PR	T.D.	RIM	O.D.	S.W.	S.L.R.	LCCx1	LCCx2	A.P.
4121165	385/65R22.5	160 K	20	22	11.75	42.2	15.1	19.8	9,920	N/A	130
5542973	425/65R22.5	165 K	20	22	12.25	44.3	16.6	20.3	11,400	N/A	120

Interlocking lugs promote improved stability and smoother wear.

Stone ejectors protect tire against stone drilling.

Specially formulated compound for improved tread life.











# **S825**

# MIXED SERVICE WIDE BASE

The S825 is an all-position mixed service tire, engineered with a rubber compound that resists high-scrub and off-road applications. Stone ejector buttons reduce tire damage, and angled tread blocks are designed to deliver excellent wet traction.

# **FEATURES & BENEFITS:**

- Wide footprint and unique shoulder design for improved stability.
- Interlocking lugs promote improved stability and smoother wear.
- Specially formulated compound for improved tread life.
- Stone ejectors protect tire against stone drilling.



- DUMP TRUCKS
- REFUSE TRUCKS
- MIX CONCRETE TRUCKS
- REGIONAL TRUCKS









Code	Size	LI/SR	PR	T.D.	RIM	O.D.	S.W.	S.L.R.	LCCx1	LCCx2	A.P.
1001333	445/65R22.5	168 K	20	21	13.00	45.3	17.5	20.7	12,300	N/A	120

The Sailun guarantee; a consistently uniform wide base tire with extra strong casing designed for durability.

# WARRANTY

All Sailun products are covered by an industry leading new 8 year warranty.

# RETREADABILITY

Three Recap Casing Warranty with a Casing Retread Allowance.

\*See Sailun Medium Radial Truck Tire Limited Warranty for complete details.

### **COMPETITIVE PRODUCTS**

Goodyear G296 MSA, Bridgestone M854/M844

Interlocking lugs promote improved stability and smoother wear.



Stone ejectors protect tire against stone drilling.



Specially formulated compound for improved tread life.



# SAILUN



# *\$758*

# ON/OFF-ROAD TRACTION

The S758 is designed for severe off-road traction applications. With an extra-deep 31/32" tread depth and a rubber compound engineered to resist the most demanding environments, the S758 is ideal for construction, logging, and off-road environments. Stone ejectors resist the damages caused by stone retention, and an open shoulder with tapered sidewalls aid in lateral stability.

# **FEATURES & BENEFITS:**

- Open groves to maximize self-cleaning.
- Stone ejectors protect tire against stone drilling.
- Extra deep tread (31/32") tread depth.
- M&S lug pattern designed specifically for on and off road applications.



- DUMP TRUCKS
- LOGGING TRUCKS
- MIX CONCRETE TRUCKS







Code	Size	LI/SR	PR	T.D.	RIM	O.D.	S.W.	S.L.R.	LCCx1	LCCx2	A.P.
5543059	11R22.5	146/143 K	16	31	8.25	42.2	10.9	19.6	6,610	6,005	120
5543060	11R24.5	149/146 K	16	31	8.25	43.9	10.9	20.6	7,160	6,610	120

Every Sailun S758 tire is tested for uniformity at the factory to ensure maximum ride comfort and quality performance.

#### WARRANTY

All Sailun products are covered by an industry leading new 8 year warranty.

#### RETREADABILITY

Three Recap Casing Warranty with a Casing Retread Allowance.

\*See Sailun Medium Radial Truck Tire Limited Warranty for complete details.


#### **COMPETITIVE PRODUCTS**

Bridgestone M775

Stone ejectors protect tire against stone drilling.



Open groves to maximize self-cleaning; extra-deep tread (31/32") tread depth.



M&S lug pattern designed specifically for on and off-road applications.







# **5917**

ON/OFF-ROAD TRACTION

The Sailun S917 drive tire has been engineered to perform in demanding off-road conditions such as mining,

construction and logging applications. The S917 features an aggressive multi-lug tread design for exceptional off-road traction and an enhanced rubber compound to resist cuts and chunking. Open shoulder ribs deliver superior stability and resistance to uneven wear. The S917's deep 31/32" tread depth provides long tread life and an exceptional cost per mile.

# **FEATURES & BENEFITS:**

- Aggressive multi-lug design.
- Deep tread depth for excellent tread life.
- Open shoulder design for excellent traction.



- LOGGING TRUCKS
- READY MIX TRUCKS
- REFUSE TRUCKS
- DUMP TRUCKS









Code	Size	LI/SR	PR	T.D.	RIM	O.D.	S.W.	S.L.R.	LCCx1	LCCx2	A.P.
8256851	11R22.5	148/145 G	16	31	8.25	42.1	10.9	19.6	6,940	6,390	123
1001252	11R24.5	149/146 G	16	31	8.25	43.9	11.0	20.6	7,160	6,610	120
1001337	12R22.5	152/149 G	18	31	9.00	43.5	12.1	20.2	7,830	7,160	135
8246837*	12.00R24*	160/157 F	20	32	8.50	48.7	12.4	22.8	9,920	9,090	120

<sup>^</sup> Denotes Tube Type

Every Sailun S917 tire is tested for uniformity at the factory to ensure maximum ride comfort and quality performance.

# WARRANTY

All Sailun products are covered by an industry leading new 8 year warranty

## RETREADABILITY

Three Recap Casing Warranty with a Casing Retread Allowance. \*See Sailun Medium Radial Truck Tire Limited Warranty for complete details.


#### **COMPETITIVE PRODUCTS**

Bridgestone L320, Sumitomo ST900

# Aggressive multi-lug design



Deep tread depth for excellent tread life



Open shoulder design for excellent traction







# *SDM80*

# MIXED SERVICE DRIVE

The Sailun SDM80 tire is engineered for high scrub mixed service applications. The stabilized shoulder and tread block design provide resistance to scrub wear in operations with copious twisting and turning. The stone protectors at the base of the tread void aide in reducing stone damage. The SDM80 is designed to handle severe service applications such as heavy construction, dump trucks, ready-mix trucks and waste trucks.

#### **FEATURES & BENEFITS:**

- Designed for highway and mixed road surfaces.
- Stabilized tread design to minimize scrub wear.
- Open shoulder for traction in all conditions.
- · Stone protectors for extended casing life and retreadability.

- DUMP TRUCKS
- REFUSE TRUCKS
- READY MIX TRUCKS
- REGIONAL TRUCKS









Code	Size	LI/SR	PR	T.D.	RIM	O.D.	S.W.	S.L.R.	LCCx1	LCCx2	A.P.
6690001	11R22.5	146/143L	16	26	8.25	41.5	11.0	19.3	6,610	6,005	120
6690000	315/80R22.5	156/153K	20	26	9.00	42.5	12.3	19.9	8,820	8,045	125

Every SDM80 is tested at the factory to ensure maximum ride comfort and quality performance.

# WARRANTY

All Sailun products are covered by and industry leading 8-year warranty.

# RETREADABILITY

Three Recap Casing Warranty with a Casing Retread Allowance. \*See Sailun Medium Radial Truck Tire Limited Warranty for complete details.

#### **COMPETITIVE PRODUCTS**

Bridgestone M870 Sumitomo ST900

# Stone Protectors to extend casing life



Open Shoulder for excellent traction



Wide tread foot print and solid lugs for scrub resistance





THIS SZE  216778R17.5  SINGLE  226778R17.5  SINGLE  226778R17.5  SINGLE  226778R17.5  SINGLE  226778R17.5  SINGLE  226778R17.5  SINGLE  226770R19.5  SINGLE	<u>UAILUN</u>									
218/78R17.5 BROGE 152	TIRE SIZE									
285/76R17.5  DOM.  245/76R17.5  DOM.  245/76R17.5  DOM.  245/76R17.5  DOM.  255/76R17.5  DOM.  245/76R17.5  DOM.  255/76R17.5	215/75D17 5		KG LB					1550 3415	1600(E) 124 3525(E) 124	
235/75811.3  245/70817.5  POLICE  245/70817.5  POLICE  225/70818.5  BINGLE  245/7081.5  BINGLE  245/7081.5	213/13811.3	SINGLE	LB				3525	3640	1700(E) 126 3750(E) 126	
245/70R19.5 DUA. U	235/75R17.5		LB				4190	4300	4410(E) 132	
244/70R17.5   SMOLE   L.   L.   L.   L.   L.   L.   SMOLE   L.   L.   L.   L.   L.   L.   L.			LB				4410	4510	4675(E) 134	
228/70R19.5 BUAL  245/70R19.5 BOAL  245/70R19.5 DUAL  245/70R19.5 DUAL  265/70R19.5	245/70R17.5		LB				4190	4300	4410(E) 132 2120(E) 134	
225/70R19.5 SNICE 10 1990 1990 1990 1990 1990 1990 1990			KG			1180(D) 114	1230	1300	1360(E) 119	
245/70R19.5  SMOLE  COUL.  SMOLE  COUL.  SMOLE  COUL.  SMOLE  SMO	225/70R19.5		KG			1250(D) 116	1310	1380	1450(E) 121	
265/70819.5   SMCLE   FG	0.45/505.40.5		KG			1320	1390	1460	1550	
265/70R19.5  SNGLE 9.00R20 DUAL 10.00R20 SNGLE 11.00R20 SNGLE 11.0	245/70R19.5	SINGLE	KG			1400	1480	1550	1650	
800LE 15	265/70 <b>D</b> 10 5	DUAL	KG LB			1450 3195	1560 3430	1640 3600	1700 3750	
9.00R20 SMCLE 10 SMCL	203/10119.3	SINGLE	LB				3650	3830	3970	
10.00R20 DUAL 13	9.00R20		LB				3860(D) 127	4045	4230	
11.00R20  SINGLE  PR22.5  DUAL  10R22.5  SINGLE  10 UAL  11R22.5  SINGLE  10 UAL  11R22.5  SINGLE  10 UAL  10			LB				4080(D) 129	4280	4480	
11.00R20  SINGLE  PR22.5  DUAL  10R22.5  SINGLE  10 UAL  11R22.5  SINGLE  10 UAL  11R22.5  SINGLE  10 UAL  10	10.00R20		LB				l 2050 l	4580 2160	4760	
11.00R20   SINGLE   ISS   SINGLE			KG				4530 2170	2260	2350	
9R22.5 SINGLE	11.00R20		KG				2240	2360 5300	2470	
10R22.5   SNOLE   KG	0000 =	DUAL	KG				1480	1550	1610	
10R22.5 DUAL 16	9K22.5	SINGLE	KG LB				1530 3370	1610 3560	1690 3730	
11R22.5	10R22.5	DUAL	LB				1750 3860	4045	4230	
11R22.5 SINGLE 10	1011210		LB				4080	4280	4480	
12R22.5 DUAL 12R22.5 SINGLE 1315/80R22.5 SINGLE 16	11R22.5		LB				4380	4580	4760	
12R22.5 SINGLE 10			LB				4530	4770	4990	
315/80R22.5 DUAL 18 SINGLE 19 SINGLE	12R22.5		KG				2240	2360	5190 2470	
305/70R22.5   SINGLE   KG			KG				4940	2420	2575	
DUAL   KG	315/80R22.5	SINGLE	KG					2660	2800	
### STANSON SINCLE   Co.   2450   2450   2450   2450   ### STANSON SINCLE   Co.   2450   2450   2450   2450   2450   ### STANSON SINCLE   Co.   2450   2450   2450   2450   2450   2450   2450   2450   2450   ### STANSON SINCLE   Co.   2450	305/70 <b>D</b> 32 5	DUAL	KG					2230	2360	
295/80R22.5    DUAL   180     4630   4860   5970	303/ / ORZZ.3	SINGLE	LB				0.100	5410	2575 5675	
295/75R22.5   DUAL   KG     1860   1950   2086	295/80R22.5		LB				4630	4860	5070	
295/75R22.5			LB				5090	5340	5510	
275/70R22.5  DUAL  LB  SINGLE	295/75R22.5		KG				4095 2040	4300 2140	4540 2240	
SINGLE   RG			KG				4500	4725	2180	
255/70R22.5	275/70R22.5		KG						2360	
SINGLE   LB   SASA	055/70 <b>D</b> 00 5	DUAL	KG						1800	
Single	255//UR22.5	SINGLE	LB			1650	1730	1820	1900	
SINGLE   NB   2/30   250   350   6720   6940	385/65R22.5	DUAL	LB			0750	0000	2000	2150	
### ### ##############################			LB			6060	6380	6720	6940	
A445/65R22.5	425/65R22.5		LB			3270	3430	3640	3750	
A45/65R22.5   SINGLE   KG   3540   3720   3950   4125			LB KG			7210	7590	7990	8270	
## Add	445/65R22.5		KG				3720			
SINGLE   LB	445/50000		KG			7000		0000	9090	
12.00R24	445/50R22.5	SINGLE	KG LB				2980 6570	3150 6940	3320 7310	
SINGLE   LB	12.00R24	DUAL	LB				2780 6120	2860 6390	3020 6650	
Table   Tabl	121001127		LB				6330	6660	6980	
Barrier   Barr	11R24.5		LB				4660	4870	5070	
SINGLE   LB			LB KG				4820	5070 1970	5310 2060	
ST235/80R16   DUAL   LB   2400   2510   2600(D) 114   1250   1290   1360(E) 119   1200   12	285/75R24.5		LB KG					4340 2160	4540 2240	
ST235/80R16         LB         2400         2510         2600 (D) 114         2760         2870         2810         1360(D) 119         1420         1420         1420         1420         1420         1420         1220         1220         1220         1220         1280(D) 117         1340         1385         1450(E) 121           ST235/85R16         IB         2560         2690         2830(D) 117         2950         3060         3290(D) 121         1580         1850(E) 121           SINGLE         KG         1320         1385         1450(D) 121         1525         1580         1650(E) 125           DUAL         KG           LB         2910         3060         3200(D) 121         3360         3480         3640(E) 125           DUAL         LB         2910         3060										

590 85	620 90	655 95	690 100	720 105	760 110	790 115	825 120	860 125	900 130
1650 3640 1750 3860	1700 3750 1800 3970	1750(F) 127 3860(F) 127 1850(F) 129 4080(F) 129	1800 3970 1900 4190	1850 4080 1950 4300	1900(G) 130 4190(G) 130 2000(G) 132 4410(G) 132	1950 4300 2060 4540	2000 4410 2120 4675	2060(H) 133 4540(H) 133 2180(H) 135 4805(H) 135	
2060 4510 2180	2120 4675 2240	2180(F) 135 4805(F) 135 2300(F) 137	2240 4940 2360	2300 5070 2430	2360(G) 138 5205(G) 138 2500(G) 140	2430 5355 2575	2500 5510 2650	2575(H) 141 5675(H) 141 2725(H) 143	
4805 2060 4510 2180	4940 2120 4675 2240	5070(F) 137 2180(F) 135 4805(F) 135 2300(F) 137	5205 2240 4940 2360	5355 2300 5070 2430	5510(G) 140 2360(G) 138 5205(G) 138 2500(G) 140	5675 2430 5355 2575	5840 2500 5510 2650	6005(H) 143 2575(H) 141 5675(H) 141 2725(H) 143	
4805 1410 3115 1500	4940 1470 3245 1570	5070(F) 137 1550(F) 123 3415(F) 123 1650(F) 125	5205 1580 3490 1690	5355 1640 3615 1740	5510(G) 140 1700(G) 126 3750(G) 126 1800(G) 128	5675 1750 3855 1860	5840 1800(H) 128 3970(H) 128 1900(H) 130	6005(H) 143	
3315 1590 3515	3450 1660 3655	3640(F) 125 1750(F) 127 3860(F) 127	3715 1790 3940	3845 1850 4075	3970(G) 128 1950(G) 131 4300(G) 131	4100 1970 4345	4190(H) 130 2060(H) 133 4540(H) 133		
1700 3740 1780 3930	1770 3890 1860 4095	1850(F) 129 4080(F) 129 1950 4300	1900 4190 2000 4405	1970 4335 2000 4415	2060(G) 133 4540(G) 133 2120(G) 134 4675(G) 134	2095 4620	2180(H) 135 4805(H) 135		
1900 4180 <b>2000(E) 132</b>	1970 4355 2080	2060 4540 2160	2130 4685 <b>2240(F) 136</b>	2200 4850 2300	2300(G) 137 5070(G) 137 2360	2430(G) 139	2505	2575(H) 141	
4410(E) 132 2120(E) 134 4675(E) 134 2250	4585 2200 4850 2360(F) 138	4760 2280 5025 2460	4940(F) 136 2360(F) 138 5205(F) 138 2560	5080 2430 5360 <b>2650(G) 142</b>	5220 2500 5515 2680	5355(G) 139 2575(G) 141 5675(G) 141 2710	5515 2650 5840 <b>2725(H) 143</b>	5675(H) 141 2725(H) 143 6005(H) 143 2865	3000(J) 146
4950 2370 5220 2440	5205(F) 138 2500(F) 140 5510(F) 140 2575(F) 141	5415 2600 5730 2630	5625 2700 5950 2680	5840(G) 142 2800(G) 144 6175(G) 144 2725(G) 143	5895 2870 6320 2840	5950 2940 6465 2960	6005(H) 143 3000(H) 146 6610(H) 146 3075(H) 147	6310 3125 6890	6610(J) 146 3250(J) 149 7160(J) 149
5390 2580 5690	5675(F) 141 2725(F) 143 6005(F) 143 1750(E) 127	5785 2820 6205	5895 2910 6405	6005(G) 143 3000(G) 146 6610(G) 146	6265 3120 6870	6525 3240 7130	6780(H) 147 3350(H) 150 7390(H) 150		
1670 3690 1760 3890	1750(E) 127 3860(E) 127 1850(E) 129 4080(E) 129	1820 4005 1920 4235	1890 4150 1990 4390	1950(F) 131 4300(F) 131 2060(F) 133 4540(F) 133	2010 4425 2120 4675	2070 4550 2180 4810	2120(G) 134 4675(G) 134 2240(G) 136 4940(G) 136		
2000(E) 132 4410(E) 132 2120(E) 134 4675(E) 134	2080 4585 2200 4850	2160 4760 2280 5025	2240(F) 136 4940(F) 136 2360(F) 138 5205(F) 138	2300 5075 2430 5360	2360 5210 2500 5515	2430(G) 139 5355(G) 139 2575(G) 141 5675(G) 141			
2250 4950 2370	2360(F) 138 5205(F) 138 2500(F) 140	2460 5415 2600	2560 5625 2700	2650(G) 142 5840(G) 142 2800(G) 144	2680 5895 2870	2710 5950 2940	2725(H) 143 6005(H) 143 3000(H) 146		
5220 2440 5390 2580	5510(F) 140 2575(F) 141 5675(F) 141 2725(F) 143	5730 2630 5785 2820	5950 2680 5895 2910	6175(G) 144 2725(G) 143 6005(G) 143 3000(G) 146	6320 2840 6265 3120	6465 2960 6525 3240	6610(H) 146 3075(H) 147 6780(H) 147 3350(H) 150		
5690 2650 5840 2910	2750 6070 3030	6205 2900(G) 145 6395(G) 145 3150(G) 148	6405 2970 6545 3260	3070 6770	6870 3150(H) 148 6940(H) 148 3450(H) 151	7130 3270 7210 3590	7390(H) 150 3450(J) 151 7610(J) 151 3750(J) 154	3590 7910 3940	3750(L) 154 8270(L) 154 4125(L) 157
6415 2440 5375	6670 2540 5595	<b>6940(G) 148</b> 2650 5840	7190 2730 6025	3370 7440 2830 6235	7610(H) 151 3000(H) 146 6610(H) 146	7920 3010 6640	8270(J) 154 3150(J) 148 6940(J) 148 3450(J) 151	8690 3250 7160	9090(L) 157 3350 (L) 150 7390(L) 150
2680 5905 2400 5305	2790 6150 2500 5525	2900 6395 2650 5840	3000 6620 2690 5945	3110 6850 2790 6150	3250(H) 149 7160(H) 149 2900 6395	3310 7300 2980 6550	3450(J) 151 7610(J) 151 3075(H) 147 6780(H) 147	3550 7830 3150 6950	3650(L) 153 8050(L) 153 3250(J) 149 7160(J) 149
2640 5830 2130	2750 6070 2220	2900 6395 <b>2300(F) 137</b>	2960 6535 2390	3070 6760 2470	3150 6940 <b>2575(G) 141</b>	3270 7200 2630	3350(H) 150 7390(H) 150 2725(H) 143	3460 7640	3550(J) 152 7830(J) 152
4690 2340 5155 2240	4885 2440 5370 2300	5070(F) 137 2500(F) 140 5510(F) 140 2360	5260 2620 5780 2430	5440 2710 5980 2500	5675(G) 141 2800(G) 144 6175(G) 144 2575	5795 2890 6370 2650	6005(H) 143 3000(H) 146 6610(H) 146 2725	2800	2900(J) 145
4940 2430 5355 1860	5070 2500 5510 1940	5205 2575 5675 2000	5355 2650 5840 2020	5510 2725 6005 2090	5675 2800 6175 <b>2120(G) 134</b>	5840 2900 6395 2230	6005 3000 6610 <b>2300(H) 137</b>	6175 3075 6780	6395(J) 145 3150(J) 148 6940(J) 148
4110 1980 4370	4275 2060 4550	4410 2120 4675	4455 2220 4895	4610 2300 5065	4675(G) 134 2360(G) 138 5205(G) 138	4915 2450 5400	5070(H) 137 2500(H) 140 5510(H) 140	For this size max inflation is 116 psi (800 kPa)	
3350 7350	3470 7650	3650 8050	3740 8230	3850 8510	4000 8820	4100 9050	4250(J) 158 9370(J) 158		4500(L) 160 9920(L) 160
3980 8740	4130 9100	4250 9370	4440 9790	4580 10100	4750(J) 162 10500(J) 162	4880 10700	5150(L) 165 11400(L) 165		
4320 9480	4470 9870	4620(H) 161 10200(H) 161	4820 10600	4960 11000	5150 11400	5290 11700	5600(L) 168 12300(L) 168		5800(M) 169 12800(M) 169
3480 7680	3640 8030	3810 8390	3970 8740	4120 9090	4250(J) 158 9370(J) 158	4430 9780	4625(L) 161 10200(L) 161		
3140 6910 3300 7280	3250 7160 3440 7580	3350(G) 150 7390(G) 150 3650(G) 153 8050(G) 153	3450 7610 3770 8310	3550 7830 3890 8570	3650(H) 153 8050(H) 153 4000(H) 156 8820(H) 156	3760 8300 4130 9100	8540(J) 155 4250(J) 158 9370(J) 158		
2390 5260 2520 5550 2150	2500(F) 140 5510(F) 140 2650(F) 142 5840(F) 142	2580 5675	2660 5840 2890 6350 2410	2725(G) 143 6005(G) 143 3000(G) 146 6610(G) 146	8820(H) 156 2820 6205 3080 6790 2575(G) 141 5675(G) 144 6175(G) 144 1650(G) 125 3640(G) 125 1850(G) 129 1750(G) 127 3860(G) 127 2000(G) 132	2910 6405 3160 6970 2660	10200(L) 161 3875(J) 155 8540(J) 155 4250(J) 158 9370(J) 158 3000(H) 146 3250(H) 149 7160(H) 149 2800(H) 144 6175(H) 144 6775(H) 144 6780(H) 147		
4740 2360	4930 2460	2770 6095 2360(F) 138 5205(F) 138 5205(F) 141 5675(F) 141 1500(F) 122 3305(F) 122 1700(F) 126 1600(F) 124 3525(F) 124 1800(F) 128 3970(F) 128	5310 2650	5495 2740	2575(G) 141 5675(G) 141 2800(G) 144	5860 2920	2800(H) 144 6175(H) 144 3075(H) 147		
5210 1400 3085 1600	5450 1450 3195 1650	305(F) 122 3305(F) 122 1700(F) 126	5835 1550 3415 1750	6040 1600 3525 1800	1/5(G) 144 1650(G) 125 3640(G) 125 1850(G) 129	6440	6/8U(H) 147		
3525 1500 3305 1700	3640 1550 3415 1750	3750(F) 126 1600(F) 124 3525(F) 124	3860 1650 3640 1850	3970 1700 3750 1900	4080(G) 129 1750(G) 127 3860(G) 127 2000(G) 132				
3750	3860		4080	4190	4400(G) 132				
1320 2910	1360 3000	1450 (F) 121 3195 (F) 121							



# MEDIUM RADIAL TRUCK LIMITED WARRANTY

Applies to tires purchased on or after March 1, 2022

#### **ELIGIBILITY**

This limited warranty provides two separate coverage benefits: (1) a limited warranty with respect to defects in material, workmanship or design; and (2) a limited radial casing retread warranty. The limited warranty with respect to defects in material, workmanship or design has a full replacement period (minus taxes and some associated costs) and a prorated period. You are eligible for the Sailun Medium Radial Truck Tire ("Tire") limited warranty benefits if you purchased the Tire on or after March 1, 2020. And, in addition, you are the original owner of this Tire, it bears the prescribed Department of Transportation (DOT) identification number, it has been continuously installed on the vehicle on which it was originally installed, and no warranty exclusion or exception applies.

#### LIMITED WARRANTY AGAINST DEFECTS-NON-PRORATED

Sailun Tire Americas (STA) shall replace an eligible Sailun Medium Radial Truck Tire covered by this limited warranty that becomes unserviceable due to a defect in design, workmanship, or material **during** the first 50% of the original usable tread life (defined as the original tread depth minus 2/32") with a comparable new Sailun tire without charge for the Tire. If a new comparable Sailun Medium Radial Truck Tire is not available, STA shall replace it with a comparable tire marketed by TBC Corporation, a distributor of Sailun tires, without charge for the Tire. Fees and/or taxes associated with the mounting and balancing of the replacement tire may apply. Please see the service provider for cost details.

#### LIMITED WARRANTY AGAINST DEFECTS-PRORATED

STA shall replace an eligible Sailun Medium Radial Truck Tire covered by this limited warranty that becomes unserviceable due to a defect in design, workmanship, or material **after** the first 50% of the original tread life on a prorated basis. The amount of the allowance is determined based on the percentage of the original "Useable Tread" remaining when the tire is presented for adjustment. The percentage allowance is applied to the purchase price of a comparable new Sailun Medium Radial Truck Tire or other comparable tire brand marketed by TBC Corporation. You are responsible for paying for the price of the warranty replacement tire after the appropriate warranty allowance is deducted plus the charges for mounting and balancing the replacement tire as well as any applicable fees and/or taxes. The benefits of this limited warranty for defects in design, material and workmanship terminate once the Useable Tread of a Sailun Medium Radial Truck Tire has been exhausted or eight (8) years from date of manufacture indicated on the tire, whichever is earlier.

#### COMPUTING REMAINING USEFUL TREAD

The remaining "Useful Tread" of your Sailun Medium Radial Truck Tire is computed as a percentage of the original tire's usable tread depth. These depths vary by tire size. The original usable tread does not include the last 2/32nd inch (1.6 millimeters) of tread depth because tires become unsafe for use and must be replaced to avoid accident or injury when the tread depth remaining is 2/32" or less. Because tires do not always wear evenly, tread depth may vary depending where on the tire's tread depth is measured. The lowest depth on the tire is used to determine the remaining tread life for purposes of warranty replacement.

#### LIMITED RADIAL CASING RETREAD WARRANTY

The Limited Radial Casing Retread Warranty terminates after an eligible Tire has been retreaded three (3) times or eight (8) years after the manufacture date on the Tire, whichever occurs first. TBC Corporation will apply a radial casing warranty allowance to the purchase price of a new Sailun Medium Radial Truck Tire or a comparable new tire if your Sailun Medium Radial Truck Tire cannot be retreaded due defects in design, workmanship

or materials prior to termination of this Limited Radial Casing Retread Warranty. The number of times the Tire has been retreaded must be clearly identified on the casing sidewall. The limited retread warranty coverage of the radial casing of your new Sailun Medium Radial Truck Tire may continue beyond the end of the tire's original useful tread life. **Exclusion:** Sailun Medium Radial Truck used in off-highway service (such as mining & logging) **are excluded** and the tires are not covered under this Limited Radial Casing Retread Warranty. TBC Corporation will provide the following predetermined radial casing allowances for the first retread if this limited warranty applies:

TIRE SIZE	CASING ALLOWANCE
235/85R16, 215, 235/75R17.5	\$15.00
225, 245, 265/70R19.5	\$30.00
255, 275/70R22.5	\$65.00
10R22.5	\$45.00
11R22.5, 295/75R22.5	\$65.00
12R22.5	\$70.00
11R24.5	\$70.00
285/75R24.5	\$75.00
315/80R22.5	\$70.00
385/65R22.5	\$75.00
425, 445/65R22.5	\$80.00
445/50R22.5*	\$80.00

# Casing value is reduced by 50% of the above values after the second retread.

\*445/50R22.5 casing warranty up to the point of buff for second retread.

#### **DEFINITION OF A COMPARABLE TIRE**

For the purposes of your limited warranty against defects in design, workmanship, and materials and the limited radial casing warranty, a "comparable" tire will be supplied if a matching new Sailun Medium Radial Truck Tire is out of production or is unavailable when the Tire is presented for warranty replacement. In which case, the warranty replacement tire may be substituted and will be a tire of equal price, quality and construction. A comparable tire may also have a different sidewall or tread configuration. If the purchaser requests a higher-priced replacement tire instead, the purchaser must pay the price difference for the "upgrade" after the appropriate prorated allowance has been deducted.

#### WARRANTY EXCLUSIONS AND LIMITATIONS (NON-ELIGIBILE)

The exclusions and limitations on the applicability of this limited warranty with respect to defects in material, workmanship or design set forth in this section and other sections should be read carefully because they may determine whether you are entitled to a warranty replacement or a warranty replacement allowance. The limited warranty with respect to defects in material, workmanship or design provided for the Sailun Medium Radial Truck tire you purchased does not apply if the tire failed because of any one of the following:

- tires installed on a vehicle registered or normally used outside the United States
- the tire was transferred to another vehicle after it was originally installed
- the tire is branded as "Blemish" or "NA" or the molded DOT number has been removed or disfigured

- · the tire was repaired only with a self-vulcanizing plug, improper section repairs or in a manner that does not comply with U.S. Tire Manufacturers Association standards
- tire failures caused by road hazard, potholes, or collision damage
- vandalism, theft, off-road use, long-term improper storage or other abuse
- improper mounting procedures or applications
- over and under inflation, overloading, or failure to maintain proper tire pressure
- addition of liquids, solids or gases (other than air, nitrogen, carbon dioxide) such as sealers or balancing materials
- ozone or weather cracks or checking occurring four (4) years after the date of purchase or, if that proof is not available, four (4) years after the DOT serial date
- mechanical failures of the vehicle on which the tires was originally installed, improper alignment, or brake and shock failure of said vehicle
- the rim on which the tire is mounted is defective or fails
- tires with "irregular tread wear" (which is defined as a tread groove depth differences of 2/32nds of an inch or more on the same tire)
- tires submitted for ride disturbance complaints after 2/32" of tread wear or 12 months from date of purchase, whichever occurs first

NOTE: THIS WARRANTY GIVES YOU SPECIFIC RIGHTS WHICH VARY FROM STATE TO STATE. SOME STATES DO NOT ALLOW THE EXCLUSION OR LIM-ITATION OF INCIDENTAL OR CONSEQUENTIAL DAMAGE OR HOW LONG AN IMPLIED WARRANTY MAY LAST SO CERTAIN LIMITATIONS OR EX-CLUSIONS HEREIN MAY NOT APPLY TO YOU. HOWEVER, TO THE EXTENT PERMITTED BY THE LAWS OF YOUR STATE, SAILUN AND TBC CORPORA-TION DISCLAIM ALL WARRANTIES EXPRESS OR IMPLIED OTHER THAN THE WARRANTIES STATED IN THIS LIMITED WARRANTY, INCLUDING BUT NOT LIMITED TO THE IMPLIED WARRANTIES OF MERCHANTABILITY AND FITNESS FOR A PARTICULAR PURPOSE. ANY IMPLIED WARRAN-TY OF MERCHANTABILITY, FITNESS FOR A PARTICULAR PURPOSE OR OTHERWISE IS LIMITED IN DURATION AND EXPIRES WHEN THE TIRE'S USEABLE TREAD IS EXHAUSTED AS SPECIFIED IN THIS LIMITED WAR-RANTY. TO THE EXTENT PERMITTED BY LAW, THIS WARRANTY DOES NOT COVER AND EXPRESSLY EXCLUDES ANY COVERAGE OR LIABILITY FOR PUNITIVE DAMAGES, FOR LOSS OF TIME, INCONVENIENCE, LOSS OF USE OF YOUR VEHICLE OR TIRE, LOST PROFITS, OR ANY OTHER INCI-DENTAL OR CONSEQUENTIAL DAMAGES. THIS IS THE ONLY WARRANTY THAT APPLIES TO THE SAILUN MEDIUM TRUCK TIRES PURCHASED BY YOU AND SUPERSEDES AND REPLACES THE TERMS OF ANY PREVIOUS WARRANTY. NOTHING IN THIS LIMITED WARRANTY IS INTENDED TO BE A REPRESENTATION THAT TIRE FAILURES CANNOT OCCUR. SAILUN AND/ OR TBC CORPORATION NEITHER ASSUMES NOR EXTENDS, NOR AUTHO-RIZES ANY OTHER PERSON OR ENTITY TO ASSUME OR EXTEND ON ITS BEHALF, ANY OTHER OR DIFFERENT WARRANTY OBLIGATION.

This Limited Warranty is the entire warranty given by STA. - The complete obligations are set forth herein. No one has the authority to imply, suggest, agree, represent, warranty or promise anything contrary to the terms of this Limited Warranty.

#### **OWNERS OBLIGATIONS**

To make a claim under this Limited Warranty, you must present the warranted tire to an authorized Sailun Medium Radial Truck Tire dealer for adjustment along with the following items: proof of purchase showing that you purchased the Tire and the vehicle on which the Tire was originally installed. Your original invoice when you purchased the Tire should contain this information. You are responsible for payment for any extra products, services, or upgrades, including any fees and taxes related thereto, that you request that are not covered by the Limited Warranty.

#### ADJUSTMENT PROCEDURE

Please contact the original retailer from whom the tire was purchased to inspect the tire and review the warranty claim. If the retailer is not accessible, you may call 1-800-238-6469 and speak to TBC Corporation's Consumer Relations department. A product Warranty Specialist will confirm the Sailun Tire, and discuss your tire issue with you based on the Sailun Limited Warranty. They will find a Sailun Medium Radial Truck Tire dealer nearest you to whom you may take your Sailun Medium Radial Truck Tire for inspection and any applicable warranty adjustment.

Because TBC Corporation values customer service, TBC Corporation will work with the tire dealer to supply a replacement Sailun Medium Radial Truck Tire or comparable tire in an efficient manner.

#### IMPORTANT SAFETY INFORMATION

Although any tire, no matter how well constructed, may fail due to many reasons, including but not limited to, road hazards like nails, pot holes or road debris and improper installation, maintenance or service, which could create the risk of property damage and/or serious or fatal injury, in an effort to help to keep you safe, here is a non-exhaustive list of practices with which you should comply:

- ONLY HAVE PROFESSIONALLY TRAINED PERSONNEL MOUNT AND BALANCE TIRES.
- · Property damage and serious or fatal injury can also result from improper tire mounting and inflation procedures which can cause the tire beads to break with explosive force during installation of the tire on the wheel rim. This can also occur when tire size is not properly matched to the wheel's rim. Serious injury or damage can also occur if wheel rim and tire bead are not properly lubricated prior to installation or maximum tire pressure is exceeded when seating the tire bead on the rim.
- Never drive on tires that have less than 2/32nds of an inch of tread remaining; replace tires as soon as the tread reaches the tread wear indicators molded into the tread grooves of the tire which reveal when the tread depth remaining is 2/32nds of an inch.
- · Proper tire inflation is essential. Under-inflation produces flexing of sidewalls and builds up heat to the point that premature tire failure may occur. Over-inflation can cause the tire to be more susceptible to impact damage, but do not reduce pressure when tires are hot.
- Check air pressure at least monthly when tires are "cold" a "cold" tire is one that has been stationary typically for a minimum of 2 hours or driven less than 2 miles. Use an accurate tire air pressure gauge.
- Never overload the tires. The maximum load capacity and maximum inflation pressure are molded into the sidewall of your tire. Overloading a tire will result in the build up of excessive heat, which can lead to early tire failure. Overloading a tire will render a tire ineligible for warranty.
- · Avoid damaging objects (potholes, glass, rocks, curbs, etc.), which may cause internal tire damage. Continued use of a tire that has suffered internal damage (which may not be visible externally) can lead to serious/ dangerous tire failure.
- · Inspection and the determination of the internal damage to a tire requires dismounting of the tire from the wheel and examination - all of which should be done only by a tire professional.
- Excessive speeds create heat buildup in a tire, leading to possible tire failure. "Excessive speed" is a speed that does not take into consideration the weight of the load/and or the condition of the road you are traveling on. Never travel above the legal posted limit and slow down to a proper speed accordingly.
- Properly load and distribute the weight of the load in your vehicle. Improper weight distribution can have adverse affects on the safety of the vehicle and the performance of the tires.





ENHANCE / PERFORMANCE / ADVANCE



GOSAILUN.COM / 1-866-822-4968