

S.



# COMMERCIAL TRUCK TIRES GOSAILUN.COM

(internet)

SAILUN



# **ABOUT US**

Sailun offers a complete lineup of business solutions with unsurpassed product and unmatched customer experience in the value tire segment. We are the undisputed leader in the value tier. Our products are available in over 135 countries globally and we are ranked the twelfth largest tire manufacturer. With best-in-class warranties and support you can be sure you're getting excellent value and a product you can be confident in. We're a different kind of tire company:

- North American based engineering, testing and research and development makes us a leader in product development for exceptional performance in every application and multi-compounds
- Advanced product development and engineering improvement through dedicated Sailun-owned and operated manufacturing and research and development facilities.
- Delivering value-based tire brands by ensuring cost containment through true vertical integration
- North American Sales and Marketing support with a strong foundation of supply chain excellence
- Proven track record of quality products developed under multiple commercial tire brands
- We stand behind our engineering and quality with best-in-class warranties and support

# FOCUSED ON WHAT MATTERS TO YOU

Sailun is devoted to manufacturing commercial truck tires that provide you with unsurpassed value and savings. As a global leader in the value tier, this allows our tire brands to focus on improving your bottom line without sacrificing the quality, service and support that your business demands. Our trusted products are designed and tested in North America for North America.



06	S605 EFT	PREMIUM LINE-HAUL STEER
08	S606 EFT	PREMIUM STEER ALL-POSITION
10	S665 EFT	STEER/ALL-POSITION
12	S637	REGIONAL ALL-POSITION
14	S637SP	REGIONAL ALL-POSITION
16	S668 EFT	REGIONAL ALL-POSITION
18	S622	PREMIUM LINE-HAUL TRAILER
20	S637T	HD ST TRAILER
22	S624 EFT	PREMIUM LINE-HAUL TRAILER
24	S696 EFT	ULTRA-WIDE BASE TRAILER
26	S705 EFT	ULTRA-WIDE BASE DRIVE
28	SDL70 EFT	PREMIUM DEEP CLOSED SHOULDER DRIVE
30	S768 EFT	CLOSED SHOULDER DRIVE
32	S757	SUPER REGIONAL ALL WEATHER DRIVE
34	S753 EFT	OPEN SHOULDER DRIVE
36	SW01	ALL SEASON PREMIUM REGIONAL DRIVE
38	S740	PREMIUM REGIONAL DRIVE
40	S737SP	REGIONAL DRIVE
42	S759	PREMIUM REGIONAL DRIVE
44	S811	MIXED SERVICE ALL-POSITION
46	S815	MIXED SERVICE ALL-POSITION
48	S817	MIXED SERVICE ALL-POSITION
50	<b>S826</b>	MIXED SERVICE WIDE BASE
52	<b>S825</b>	MIXED SERVICE WIDE BASE
54	S758	ON/OFF-ROAD TRACTION
56	S917	ON/OFF-ROAD TRACTION
58	SDM80	MIXED SERVICE DRIVE

# SAILUN EFT PROGRAM

# SmartWay<sup>®</sup> Verified Technologies Low Rolling Resistance Tires



EPA has demonstrated that certain low rolling resistance (LRR) tires and retread technologies can reduce both costs and emissions for long-haul class 8 tractor-trailers by 3% or more.<sup>[1]</sup>

Sailun is proud to introduce the S605 EFT, S606 EFT, S665 EFT, S668 EFT, S624 EFT, S696 EFT, S768 EFT, SDL70 EFT, S753 EFT and the S705 EFT as SmartWay<sup>®</sup> Verified Low Rolling Resistance tires. At Sailun, the EFT program is our ongoing commitment to the environment and to our customers to deliver more for your investment while minimizing environmental impacts.

### EPA SMARTWAY<sup>®</sup> VERIFIED TECHNOLOGIES

SmartWay® Verified Technologies, developed by the United States Environmental Protection Agency, is a public/private collaboration between the USEPA and the freight transportation industry that helps freight shippers, carriers, and logistics companies improve fuel-efficiency and save money.

<sup>[1]</sup> http://www.epa.gov/smartway/forpartners/technology.htm



#### Introducing Advanced Compound Technology

Sailun's advanced compound technology uses a manufacturing process of mixing in a fluid state, which allows components to be mixed more evenly and optimally. This Advanced Compound Technology (ACT) in Sailun Tires enables us to optimize certain aspects of: Rolling Resistance/Fuel Economy, Mileage, and Traction without compromise to any of the attributes. Advanced Compound Technology also delivers important sustainability benefits through a more energy efficient mixing process during production. The practical uses mean Sailun Tires using advanced compound technology are effective in both improving battery life in electric powered vehicles and reducing fuel consumption in diesel powered vehicles.

# SIZE CHART

		LONG HAUL EFT							-		RE	GIONA	_						MIX	ED SER	VICE		ON	/OFF-R	OAD	
	LHS	C	SD	SSD	Т	RL	SST	STR	STR/ AP	AP/1	rrl	AP/ TRL	DRV		DRV A/S	3	0	SD		AP		WIDE Base			DRIVE	
SIZES	S605 EFT	S768 EFT	SDL70 EFT	S705 EFT	S622	S624 EFT	S696 EFT	S606 EFT	S665 EFT	S637 S637T^	S637 SP	S668 EFT	S737 SP	S757	S740	SW01	S759	S753 EFT	S811	S815	S817	S825	S826	S758	S917	SDM80
ST235/80R16										G^																
ST235/85R16										G^																
215/75R17.5										н	Н		Н													
235/75R17.5										Н																
245/70R17.5										J																
225/70R19.5										G	G		G		G		G									
245/70R19.5										н	Н		Н		Н		н									
265/70R19.5										н																
9.00R20 (SET)																			Н							
10.00R20 (SET)																			J							
11.00R20 (SET)																			J							
10R22.5										G								G*								
11R22.5	н	н	Н			G		н	Н			н		н		Н		н	Н		н			Н	Н	Н
12R22.5								Н*												Н					J	
295/80R22.5								H*																		
315/80R22.5								J*													L					L
295/75R22.5	н	G	Н			G		G	G			G		Н		Н		G								
255/70R22.5					н					н		Н						H*			н					
275/70R22.5										J											J					
385/65R22.5																							L			
425/65R22.5																							L			
445/65R22.5																						L				
445/50R22.5				L			L																			
12.00R24 (SET)																									L	
11R24.5	н	н	Н			G		н	Н			н		н		Н		н	Н		н			Н	н	
285/75R24.5	Н	G	G			G		G	G									G								
* Denotes non-EF	T tire ^	Denote	es traile	r tire or	ılv																					

\* Denotes non-EFT tire ^ Denotes trailer tire only







# PREMIUM LINE-HAUL STEER

The S6O5 EFT is Sailun's premium line-haul steer tire, featuring a decoupling groove and five wide ribs for a stable ride at all speeds. Stone ejectors minimize tire damage, while extra-wide grooves and S-sipes improve traction for excellent hydroplaning resistance.

# **FEATURES & BENEFITS:**

- Decoupling groove helps to minimize irregular wear.
- S-sipes improve traction in wet conditions and dissipate heat for prolonged tread life.
- Unique tread wall bite edges reduce irregular wear and improve traction.
- Stone ejectors protect tire from stone drilling.
- Smartway Verified for lower rolling resistance and improved fuel efficiency on highways.



- LINE-HAUL TRUCKS
- INTRASTATE AND INTERSTATE BUSES
- REGIONAL TRUCKS



Code	Size	LI / SR	PR	T.D.	RIM	O.D.	S.W.	S.L.R.	LCCx1	LCCx2	A.P.
8200180	11R22.5	146/143 M	16	18	8.25	41.3	10.9	19.3	6,610	6,005	120
8200182	11R24.5	149/146 M	16	18	8.25	43.4	10.9	20.3	7,160	6,610	120
8200184	295/75R22.5	146/143 M	16	18	9.00	40.0	11.7	18.7	6,610	6,005	120
8200186	285/75R24.5	147/144M	16	18	8.25	41.3	11.1	19.4	6,780	6,175	120

The S605 EFT is Sailun's premium line-haul steer tire. Uniformity istested on every tire at the factory to ensure maximum ride comfort and performance.

# WARRANTY All Sailun products are

covered by an industry

leading new 8 year warranty.


### RETREADABILITY

Three Recap Casing Warranty with a Casing Retread Allowance. \*See Sailun Medium Radial Truck Tire Limited Warranty for complete details.


### COMPETITIVE PRODUCTS

Goodyear G399A, Bridgestone R283 Ecopia

S-sipes improve traction in wet conditions and dissipate heat for prolonged tread life.



Stone ejectors protect tire from stone drilling.



Decoupling groove helps to minimize irregular wear.









# PREMIUM STEER ALL-POSITION

The S606 EFT is Sailun's premium steer tire, providing superior service for both Metro/Urban deliveries. This tire features extra wide shoulders with built-in sipes for excellent stability and traction under all weather conditions. An extra deep 21/32" tread depth ensures the S606 EFT delivers exceptional mileage, while an interlocking symmetrical tread block design promotes even wear and a square footprint.

# **FEATURES & BENEFITS:**

- Wide footprint and square shoulder design for improved stability and mileage.
- Extra deep tread pattern (21/32") with special compound for extended tread life.
- Multi-sipes improve traction in wet conditions and dissipate heat for prolonged tread life.
- Unique tread wall grooves help reduce irregular wear and improve traction.
- Stone ejectors protect tire from stone drilling.
- Smartway Verified for lower rolling resistance and improved fuel efficiency on highways.

- INTRASTATE AND INTERSTATE BUSES
- REGIONAL TRUCKS
- PICKUP AND DELIVERY TRUCKS
- TRACTOR TRAILERS





Code	Size	LI / SR	PR	T.D.	RIM	O.D.	S.W.	S.L.R.	LCCx1	LCCx2	A.P.
5543001	11R22.5	146/143 M	16	21	8.25	41.6	10.9	19.4	6,610	6,005	120
5542984	11R24.5	149/146 M	16	21	8.25	43.6	10.9	20.4	7,160	6,610	120
8245141*	12R22.5*	152/148 M	16	21	9.00	42.7	12.1	19.9	7,830	6,940	123
1001398	295/75R22.5	144/141 L	14	21	9.00	39.9	11.7	18.8	6,175	5,675	110
1001400	285/75R24.5	144/141 L	14	21	8.25	41.3	11.1	19.5	6,175	5,675	110
8255184*	295/80R22.5*	152/148 M	16	21	9.00	41.1	11.6	19.4	7,830	6,940	123
8244197	315/80R22.5*	156/150 L	18	20	9.00	42.6	12.3	19.8	8,820	7,385	123

\* Non-EFT Tire

### QUALITY

Every Sailun S606 EFT premium steer all-position tire is tested for uniformity at the factory to ensure maximum ride comfort and quality performance.

### WARRANTY

All Sailun products are covered by an industry leading new 8 year warranty.

#### RETREADABILITY

Three Recap Casing Warranty with a Casing Retread Allowance. \*See Sailun Medium Radial Truck Tire Limited Warranty for complete details.

### COMPETITIVE PRODUCTS

Bridgestone R268 Ecopia, Goodyear Fuel Max RSA/ Endurance RSA

Multi-sipes improve traction in wet conditions and dissipate heat for prolonged tread life.



# Stone ejectors protect tire from stone drilling.



Wide footprint and square shoulder design for improved stability and mileage.









# STEER/ALL-POSITION

The Sailun S665 EFT is an all-position radial truck tire optimized for steer axles. This tire is engineered for use in regional, interstate and metro applications on a large array of vehicle platforms.

# **FEATURES & BENEFITS:**

- Micro-sipes within groove walls for enhanced traction in all weather conditions.
- Variable tread angles for self-cleaning and stone ejection.
- Reinforced sidewall for increased tread life.
- Smartway Verified for lower rolling resistance and improved fuel efficiency on highways.

- INTRASTATE AND INTERSTATE BUSES
- REGIONAL TRUCKS
- FREIGHT TRUCKS
- LOCAL BUSES
- PICK-UP AND DELIVERY TRUCKS





Code	Size	LI / SR	PR	T.D.	RIM	O.D.	S.W.	S.L.R.	LCCx1	LCCx2	A.P.
5540148	11R22.5	146/143 M	16	18	8.25	41.5	10.9	19.3	6,610	6,005	120
5540151	11R24.5	149/146 M	16	18	8.25	43.5	10.9	20.3	7,160	6,610	120
5540149	295/75R22.5	144/141 M	14	18	9.00	39.9	11.7	19.4	6,175	5,675	110
5540152	285/75R24.5	144/141 M	14	18	8.25	41.3	11.1	18.7	6,175	5,675	110

Every Sailun S665 tire is tested for uniformity at the factory to ensure maximum ride comfort and quality performance.

### WARRANTY

All Sailun products are covered by an industry leading new 8 year warranty.

### RETREADABILITY


Three Recap Casing Warranty with a Casing Retread Allowance.

\*See Sailun Medium Radial Truck Tire Limited Warranty for complete details.

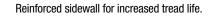
### COMPETITIVE PRODUCTS


Bridgestone R250ED, Sumitomo ST727

Micro-sipes within groove walls for enhanced traction in all weather conditions.



Variable tread angles for self-cleaning and stone ejection.











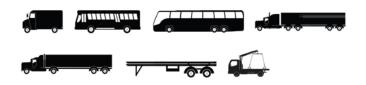


The S637 is a versatile regional all-position tire, featuring five extra-wide ribs for exceptional stability at all speeds. An extra-wide solid shoulder resists damage caused by high-scrub applications, while a mirrored tread design ensures even wear. Wide grooves are designed for hydroplaning resistance, while a long-life rubber compound is engineered for extended tread life.

# **FEATURES & BENEFITS:**

- Multi-sipes improve traction in wet conditions and dissipate heat for prolonged tread life.
- Shallow tread designed to reduced rolling resistance for improved fuel economy.
- Unique tread wall grooves help reduce irregular wear and improve traction.

- PICKUP AND DELIVERY TRUCKS
- REGIONAL TRUCKS
- LINE-HAUL TRUCKS
- REGIONAL TRAILERS
- LOW PLATFORM TRAILERS





Code	Size	LI / SR	PR	T.D.	RIM	O.D.	S.W.	S.L.R.	LCCx1	LCCx2	A.P.
8244381	235/75R17.5	143/141 L	16	17	6.75	31.6	8.9	14.7	6,005	5,675	125
5547971	245/70R17.5	143/141 K	18	17	6.75	31.1	9.7	14.7	6,005	5,675	125
8244332	265/70R19.5	140/138 M	16	18	7.50	34.2	10.2	15.8	5,510	5,205	112
1001468	10R22.5	141/139 M	14	18	7.50	40.1	10.0	18.7	5,675	5,355	115
8254389	255/70R22.5	140/137 M	16	18	7.50	36.7	9.7	17.1	5,510	5,070	116
5547976	275/70R22.5	148/145 M	18	19	8.25	37.9	10.7	17.6	6,940	6,395	130

Every Sailun S637 regional all-position tire is tested for uniformity at the factory to ensure maximum ride comfort and quality performance.

### WARRANTY

All Sailun products are covered by an industry leading new 8 year warranty.

### RETREADABILITY

Three Recap Casing Warranty with a Casing Retread Allowance. \*See Sailun Medium Radial Truck Tire Limited Warranty for complete details.

### COMPETITIVE PRODUCTS

Bridgestone R238, Sumitomo ST718


Multi-sipes improve traction in wet conditions and dissipate heat for prolonged tread life.

### Five rib design for improved stability.

Tread pattern designed to reduced rolling resistance for improved fuel economy.













**REGIONAL ALL-POSITION** 

The S637SP is a versatile regional all-position tire featuring all of the same attributes as the S637 for stability, scrub resistance and wear. To further extend tire life and improve retreadability, the S637SP is enhanced with sidewall protection ribs to withstand curb abrasion and sidewall cuts common in the Last Mile Delivery segment.

# **FEATURES & BENEFITS:**

- Multi-sipes improve traction in wet conditions and dissipate heat for prolonged tread life.
- Shallow tread designed to reduced rolling resistance for improved fuel economy.
- Unique tread wall grooves help reduce irregular wear and improve traction.
- · Sidewall protector ribs offer curb abrasion resistance

- PICKUP AND DELIVERY TRUCKS
- · REGIONAL TRUCKS
- REGIONAL TRAILERS
- · LOW PLATFORM TRAILERS
- RECREATIONAL VEHICLES
- · TOW TRUCKS





Code	Size	LI / SR	PR	T.D.	RIM	O.D.	S.W.	S.L.R.	LCCx1	LCCx2	A.P.
5548284	215/75R17.5	128/126 L*	16	16	6.00	30.4	8.1	14.2	3,970	3,750	110
5548284	215/75R17.5	135/133 L**	16	16	6.00	30.4	8.1	14.2	4,805	4,540	120
5548285	225/70R19.5	128/126 N	14	16	6.75	32.0	8.6	14.9	3,970	3,750	110
5548286	245/70R19.5	136/134 N	16	16	7.50	33.0	9.8	15.4	4,940	4,675	120

\*as specified in ETRTO for all positions \*\* for trailer applications only

### QUALITY

Every Sailun S637SP regional allposition tire is tested for uniformity at the factory to ensure maximum ride comfort and quality performance.

# WARRANTY

All Sailun products are covered by an industry leading new 8 year warranty.

### RETREADABILITY

Three Recap Casing Warranty with a Casing Retread Allowance.

\*See Sailun Medium Radial Truck Tire Limited Warranty for complete details.

### COMPETITIVE PRODUCTS

Bridgestone R238, Sumitomo ST718


Sidewall protector ribs offer curb abrasion resistance.



Unique tread wall grooves help reduce irregular wear and improve traction.



Tread pattern designed to reduced rolling resistance for improved fuel economy.









# **REGIONAL ALL-POSITION**

The Sailun S668 EFT is a regional radial tire designed for all positions. The S668 EFT features contoured shoulders to deliver exceptional service life in the most extreme high scrub trailer applications. The contoured shoulders make the S668 EFT ideal for use on multiaxle and spread-axle trailers. This tire is engineered with our most durable rubber compound to resist lateral scrubbing throughout the service life.

# **FEATURES & BENEFITS:**

- 5-Rib tread pattern promotes stable on road performance and even tread wear.
- Solid shoulder design promotes lateral stability for all positions.
- Stone ejectors protect tire against stone drilling.
- Wide tread footprint maximizes tread life.



- PICK-UP AND DELIVERY TRAILERS
- REGIONAL TRAILERS
- MULTI-AXLE TRAILERS
- SPREAD-AXLE TRAILERS



Code	Size	LI / SR	PR	T.D.	RIM	O.D.	S.W.	S.L.R.	LCCx1	LCCx2	A.P.
4120821	11R22.5	146/143 M	16	16	8.25	41.5	11.0	19.0	6,610	6,005	120
4120824	11R24.5	149/146 M	16	16	8.25	43.5	11.0	20.0	7,160	6,610	120
5543368	255/70R22.5*	140/137 L	16	16	7.50	36.6	10.0	17.1	5,510	5,070	120
4120833	295/75R22.5	146/143 M	16	16	9.00	39.9	11.7	19.0	6,610	6,005	120

\* Non-EFT Tire

### QUALITY

Every Sailun S668 EFT tire is tested for uniformity at the factory to ensure maximum ride comfort and quality performance.

### WARRANTY

All Sailun products are covered by an industry leading new 8 year warranty.

### RETREADABILITY

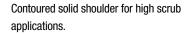
Three Recap Casing Warranty with a Casing Retread Allowance. \*See Sailun Medium Radial Truck Tire Limited Warranty for complete details.

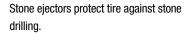
### COMPETITIVE PRODUCTS

Bridgestone R196

# 5-Rib tread pattern promotes stable road performance and even wear.















FILMIUM LINL'IIAUL INAILLN

The S622 EFT is a premium free-rolling position trailer tire. The tread pattern features a decoupling groove to resist irregular wear and wide ribs to prevent damage caused by high-scrub applications. The S622 EFT is also a low-rolling resistance tire designed to maximize your mileage and fuel economy.

# **FEATURES & BENEFITS:**

- Decoupling grooves help minimize irregular wear.
- V-sipes improve traction in wet conditions and dissipate heat for prolonged tread life.
- Main groove stone ejectors protect tire against stone drilling.
- 5 full depth grooves for excellent traction in wet and dry conditions.



# **APPLICATIONS:**

• TANDEM TRAILERS



Code	Size	LI / SR	PR	T.D.	RIM	O.D.	S.W.	S.L.R.	LCCx1	LCCx2	A.P.
8245385	255/70R22.5	140/137 L	16	14	7.50	36.5	9.7	17.0	5,510	5,070	120

Sailun technology and quality of the S622 EFT has been approved for use on EPA Smartway certified equipment.

### WARRANTY

All Sailun products are covered by an industry leading new 8 year warranty.

### RETREADABILITY

Three Recap Casing Warranty with a Casing Retread Allowance.

### COMPETITIVE PRODUCTS

Bridgestone R197 Ecopia, Goodyear G316


V-sipes improve traction in wet conditions and dissipate heat for prolonged tread life



Main groove stone ejectors protect tire against stone drilling



5 full-depth grooves for excellent traction in wet and dry conditions









# HD ST TRAILER

The Sailun S637T is an all-steel highway rib tire designed to provide the ultimate in performance for trailer applications. The heavy duty all steel construction delivers low rolling resistance, superior strength and durability while providing sure-footing and straight tracking. The S637T is perfect for all high load capacity trailer applications.

# **FEATURES & BENEFITS:**

- All steel construction for maximum strength and load capacity.
- Multi-sipes improve traction in wet conditions and dissipate heat for prolonged tread life.
- Five rib design for improved stability.
- Solid shoulder to resist irregular wear and improve fuel efficiency.



- RV TRAILERS
- 5TH WHEEL TRAILERS
- UTILITY TRAILERS
- BOAT TRAILERS





Code	Size	LI / SR	PR	T.D.	RIM	O.D.	S.W.	S.L.R.	LCCx1	LCCx2	A.P.
4120722	ST225/75R15*	121/118 M	12	10	6.00	28.3	8.8	13.2	3,200	2,910	95
4122464	ST235/80R16*	130/126M	16	10	6.50	30.8	9.3	13.9	4,190	3,750	110
4122465	ST235/85R16*	133/128M	16	12	6.50	31.7	9.3	14.3	4,540	3,970	110

\* All steel construction specifically designed for Trailer application only. Requires special high load capacity wheel. Consult wheel manufacturer for proper application.

### QUALITY

Every Sailun S637T all steel highway tire is tested for uniformity at the factory to ensure maximum ride comfort and quality performance.

### WARRANTY

All Sailun products are covered by an industry leading new 8 year warranty.

### RETREADABILITY

Three Recap Casing Warranty with a Casing Retread Allowance. \*See Sailun Medium Radial Truck Tire

\*See Sailun Medium Radial Truck Tire Limited Warranty for complete details.

### COMPETITIVE PRODUCTS

Duraturn DT23, Supermax HA4, Hercules H-901ST

# Multi-sipes improve traction in wet conditions and dissipate heat for prolonged tread life.



# All steel construction for maximum strength and load capacity.



Five rib design for improved stability.









# PREMIUM LINE-HAUL TRAILER

The S624 EFT is a premium free-rolling position trailer tire for on highway applications. The tread pattern features a decoupling groove to resist irregular wear. The rib pattern promotes long even wear and low rolling resistance. The S624 EFT utilizes new Advanced Compound Technology tread compound. Advanced Compound Technology is produced by mixing in a fluid state for the best compound dispersion. The benefit of Advanced Compound Technology is maximized mileage, wet traction and rolling resistance without compromise.

# **FEATURES & BENEFITS:**

- Decoupling grooves help minimize irregular wear.
- Micro-sipes improve traction in wet conditions and dissipate heat for prolonged tread life.
- Advanced Compound Technology for maximum mileage, wet traction and rolling resistance
- · Smartway verified

# **APPLICATIONS:**

• TANDEM TRAILERS





Code	Size	LI / SR	PR	T.D.	RIM	O.D.	S.W.	S.L.R.	LCCx1	LCCx2	A.P.
9630534	11R22.5	144/142 M	14	12	8.25	41.5	11.0	19.3	6,175	5,840	105
9630535	11R24.5	146/143 M	14	12	8.25	43.5	11.0	20.3	6,610	6,005	105
9630536	295/75R22.5	144/141 M	14	12	9.00	39.9	11.7	18.7	6,175	5,675	110
9630537	285/75R24.5	144/141 M	14	12	8.25	41.3	11.1	19.4	6,175	5,675	110

Sailun technology and quality of the S624 EFT will be approved for Smartway once verified by the U.S. EPA.

### WARRANTY

All Sailun products are covered by an industry leading new 8 year warranty.


# RETREADABILITY

Three Recap Casing Warranty with a Casing Retread Allowance.


### COMPETITIVE PRODUCTS

Bridgestone R197 Ecopia, Goodyear G316


# Decoupling groove helps to minimize irregular wear



Micro-sipes improve traction in wet conditions and dissipate heat for prolonged tread life



Shallow five-rib design and Advanced Compound Technology for low rolling resistance









# ULTRA-WIDE BASE TRAILER

The S696-EFT is a long wearing 13/32nd tread depth tire designed for tandem trailer applications. The wide shoulder rib is designed to stand up to lateral scrubbing and resist irregular wear that is common in this application.

# **FEATURES & BENEFITS:**

- Light weight to improve fuel economy
- Long wearing for low cost per mile
- Alternative low cost option for trade trailers
- Smartway Verified



- TANDEM TRAILERS
- TAG AXLE TRAILER



Code	Size	LI / SR	PR	T.D.	RIM	O.D.	S.W.	S.L.R.	LCCx1	LCCx2	A.P.
5541470	445/50R22.5	161 M	20	13	14.00	40.0	17.5	18.8	10,200	-	120

Factory testing for uniformity ensures maximum ride comfort and quality performance.


#### WARRANTY

All Sailun products are covered by an industry leading new 8 year warranty.


### **COMPETITIVE PRODUCTS**

Bridgestone Ecopia R135 (11/32nds), Hankook TL07 (17/32nds)


Wide Shoulder - provides stability in lateral scrub situations



Tread Sipes - Provide extra grip in wet conditions



Tread Void Area - Channel water in wet road conditions









The S705-EFT is a long wearing 26/32nd tread depth tire designed for tandem truck applications. The wide shoulder is designed to stand up to lateral scrubbing and resist irregular wear that is common in this application.

# **FEATURES & BENEFITS:**

- Light weight to improve fuel economy
- Long wearing for low cost per mile
- Alternative low cost option for trade trucks
- Smartway Verified



# **APPLICATIONS:**

• TANDEM TRACTORS



Code	Size	LI / SR	PR	T.D.	RIM	O.D.	S.W.	S.L.R.	LCCx1	LCCx2	A.P.
5541472	445/50R22.5	161 L	20	26	14.00	40.3	17.5	18.9	10,200	-	120

WARRANTY

Factory testing for uniformity ensures maximum ride comfort and quality performance.

All Sailun products are covered by an industry leading new 8 year warranty.


COMPETITIVE PRODUCTS

Bridgestone Ecopia M835A (23/32nds), Hankook DL07 (28/32nds)

Solid shoulder resists lateral scrubbing in tandem drive axles.



Engineered tread design provides low rolling resistance and improved efficiency.



Zig-zag circumferential grooves provide additional biting edges for increased traction.





CAILUN TIRA





The SDL70 EFT is a premium closed shoulder drive tire designed with a 240 mm wide footprint and 30/32" tread depth to deliver maximum mileage, stabilty and ride comfort. The SDL70 EFT has "slim bead" technology incorporated to reduce rolling resistance and improve fuel economy. The SDL70 EFT utilizes new Advanced Compound Technology tread compound. Advanced Compound Technology is produced by mixing in a fluid state for the best compound dispersion. The benefit of Advanced Compound Technology is maximized mileage, wet traction and rolling resistance without compromise.

# **FEATURES & BENEFITS:**

- Wide footprint and deep tread for extended mileage.
- Slim bead" for reduced rolling resistance.
- Advanced Compound Technology for maximum mileage, wet traction and rolling resistance.
- 3 Peak Mountain Snowflake (3PMS) certification for severe winter service.

- REGIONAL TRUCKS
- LINE-HAUL TRUCKS





Code	Size	LI / SR	PR	T.D.	RIM	O.D.	S.W.	S.L.R.	LCCx1	LCCx2	A.P.
9630330	11R22.5	146/143 M	16	30	8.25	41.9	11.0	19.3	6,610	6,005	120
9630334	11R24.5	149/146 M	16	30	8.25	43.5	11.0	20.3	7,160	6,610	120
9630339	295/75R22.5	146/143 M	16	30	9.00	39.9	11.7	18.7	6,610	6,005	120
9630331	285/75R24.5	144/141 L	14	30	8.25	41.3	11.1	19.4	6,175	5,675	110

Sailun SDL7 EFT uses Advanced Compound Technology to optimize wet traction, mileage and rolling resistance.

### WARRANTY

All Sailun products are covered by an industry leading new 8 year warranty.

### RETREADABILITY

Three Recap Casing Warranty with a Casing Retread Allowance.

### COMPETITIVE PRODUCTS

Bridgestone M726 ELA Doublecoin RLB400

### Wide tread footprint.



### Deep tread for extended mileage.



### "Slim bead" for reduced rolling resistance.









# CLOSED-SHOULDER DRIVE

The S768 EFT is a premium closed shoulder drive tire, designed with a wide shoulder featuring tapered lateral edges for enhanced lateral stability. The S768 EFT also features stone ejector buttons that reduce stone retention, and an extra-deep tread depth for enhanced tread life.

# **FEATURES & BENEFITS:**

- Wide footprint and square shoulder design for improved stability and mileage.
- Extra deep tread pattern with special compound for extended tread life.
- Multi-sipes improve traction in wet conditions and dissipate heat for prolonged tread life.
- Stone ejectors protect tire from stone drilling.
- Smartway Verified for lower rolling resistance and improved fuel efficiency on highways.



- LINE-HAUL TRUCKS
- REGIONAL TRUCKS
- INTRASTATE AND INTERSTATE BUSES



Code	Size	LI / SR	PR	T.D.	RIM	O.D.	S.W.	S.L.R.	LCCx1	LCCx2	A.P.
5542986	11R22.5	146/143 M	16	25	8.25	41.8	10.9	19.5	6,610	6,005	120
5542988	11R24.5	149/146 M	16	25	8.25	43.9	10.9	20.5	7,160	6,610	120
8200196	295/75R22.5	144/141 L	14	25	9.00	40.5	11.7	18.7	6,175	5,675	110
8200195	285/75R24.5	144/141 L	14	25	8.25	41.9	11.1	19.6	6,175	5,675	110

The Sailun S768 EFT has been approved for use on EPA Smartway certified equipment with a superior 4 belt package casing provides durability and excellent retreadability.

### WARRANTY

All Sailun products are covered by an industry leading new 8 year warranty.

### RETREADABILITY

Three Recap Casing Warranty with a Casing Retread Allowance.

\*See Sailun Medium Radial Truck Tire Limited Warranty for complete details.


### COMPETITIVE PRODUCTS

Bridgestone M710 Ecopia, Goodyear G362


### Stone ejectors protect tire from stone drilling



# Extra deep tread pattern with special compound for extended tread life



Multi-sipes improve traction in wet conditions and dissipate heat for prolonged tread life









# SUPER REGIONAL ALL WEATHER DRIVE

The S757 represents a new generation of Sailun drive tires. The S757 is an all-weather drive tire engineered for traction and mileage in line-haul and regional service applications. The extra-wide footprint and solid shoulders improve stability and handling. The lug tread pattern and siping improves grip and the 4 zig-zag channels evacuate water away from the tread face. The S757's 26/32" tread depth provides long tread life and lower cost per mile.

# **FEATURES & BENEFITS:**

- Extensive sipes improve traction in wet conditions and dissipate heat for prolonged tread life.
- Tie-bars on external lugs add rigidity to lugs to prevent irregular wear and improve stability.
- Extra-wide footprint promotes stability, improved handling, even treadwear, and long tread life.
- 3PMS certified for all weather conditions.

- REGIONAL TRUCKS
- PICK-UP AND DELIVERY TRUCKS
- LINE-HAUL TRUCKS





Code	Size	LI / SR	PR	T.D.	RIM	O.D.	S.W.	S.L.R.	LCCx1	LCCx2	A.P.
5542490	11R22.5	146/143 L	16	26	8.25	41.9	11.0	19.5	6,610	6,005	120
5543713	295/75R22.5	146/143 L	16	26	9.00	39.9	11.7	18.7	6,610	6,005	120
5542494	11R24.5	149/146 L	16	26	8.25	43.9	11.0	20.4	7,160	6,610	120

Every Sailun S757 super regional drive tire is tested for uniformity at the factory to ensure maximum ride comfort and quality performance.

### WARRANTY

All Sailun products are covered by an industry leading new 8 year warranty.

### RETREADABILITY

Three Recap Casing Warranty with a Casing Retread Allowance.

\*See Sailun Medium Radial Truck Tire Limited Warranty for complete details.

### COMPETITIVE PRODUCTS

Bridgestone M760, Sumitomo ST948

Extra-wide footprint promotes stability, improved handling, even treadwear, and long tread life.



Extensive sipes improve traction in wet conditions and dissipate heat for prolonged tread life.



Tie-bars on shoulder lugs add rigidity to prevent irregular wear and improve stability.









# OPEN SHOULDER DRIVE

The S753 EFT is a premium open shoulder drive, excellent for regional and pickup applications. Featuring a center interlocking tread block designed for improved stability, the S753 delivers exceptional tread life at 25/32<sup>\*\*</sup> tread depth. \*Exception: 10R22.5, 255/70R22.5.

# **FEATURES & BENEFITS:**

- Open shoulder design and tread grooves promote self-cleaning characteristics and improve traction.
- Central and edge siping for improved traction.
- Extra strong casing design for enhanced durability.
- Integrated central lugs for improved stability.
- Smartway Verified for lower rolling resistance and improved fuel efficiency on highways.

- PICKUP AND DELIVERY TRUCKS
- INTRASTATE AND INTERSTATE BUSES
- REGIONAL TRUCKS
- LINE-HAUL TRUCKS
- LOCAL BUSES
- DUMP TRUCKS





Code	Size	LI / SR	PR	T.D.	RIM	O.D.	S.W.	S.L.R.	LCCx1	LCCx2	A.P.
5543673	10R22.5*	141/139 M	14	23	7.50	40.6	10.0	18.7	5,675	5,355	115
5542971	11R22.5	146/143 M	16	25	8.25	41.8	10.9	19.5	6,610	6,005	120
5542987	11R24.5	149/146 M	16	25	8.25	43.9	10.9	20.5	7,160	6,610	120
5542386	255/70R22.5*	140/137 L	16	24	7.50	36.9	10.0	17.1	5,510	5,070	120
5540527	295/75R22.5	144/141 L	14	25	9.00	40.5	11.7	20.2	6,175	5,675	110
5540526	285/75R24.5	144/141 L	14	25	8.25	41.6	11.1	19.4	6,175	5,675	110

\* Size not Smartway Verified

#### QUALITY

The Sailun S753 EFT has been approved for use on EPA Smartway certified equipment with a superior 4 belt package casing provides durability and excellent

#### WARRANTY

All Sailun products are covered by an industry leading new 8 year warranty.

### RETREADABILITY

Three Recap Casing Warranty with a Casing Retread Allowance. \*See Sailun Medium Radial Truck Tire Limited Warranty for complete details.


### COMPETITIVE PRODUCTS

Bridgestone M711, Goodyear G182

### Central and edge siping for improved traction



Open shoulder design and tread grooves promote self-cleaning characteristics and improve traction



Integrated central lugs for improved stability







# ALL SEASON PREMIUM REGIONAL DRIVE

The Sailun SWO1 is a premium regional and highway drive tire designed for four season traction. This versatile tire is ideal for all weather conditions and features an aggressive symmetrical tread design for exceptional traction in mud, snow and ice conditions.

# **FEATURES & BENEFITS:**

- 3 Peak Mountain Snowflake (3PMSF) certification for severe winter service.
- Extensive sipes in tread pattern for exceptional mud, snow and ice traction.
- Aggressive tread blocks for outstanding snow and mud handling.
- Tread pattern promotes self-cleaning and resists stone drilling.

- REGIONAL TRUCKS
- LINE-HAUL TRUCKS
- PICK-UP AND DELIVERY TRUCKS
- DUMP TRUCKS
- MIX CONCRETE TRUCKS
- REFUSE TRUCKS
- COLD WEATHER CONDITIONS





Code	Size	LI / SR	PR	T.D.	RIM	O.D.	S.W.	S.L.R.	LCCx1	LCCx2	A.P.
5540969	11R22.5	146/143 L	16	27	8.25	41.9	11.0	19.3	6,610	6,005	120
5544201	295/75R22.5	146/143 L	16	27	9.00	39.9	11.7	18.7	6,610	6,005	120
5542068	11R24.5	149/146 L	16	27	8.25	43.9	11.0	20.2	7,160	6,610	120

Every Sailun SW01 tire is tested for uniformity at the factory to ensure maximum ride comfort and quality performance.

# WARRANTY

All Sailun products are covered by an industry leading new 8 year warranty.

#### RETREADABILITY

Three Recap Casing Warranty with a Casing Retread Allowance. \*See Sailun Medium Radial Truck Tire Limited Warranty for complete details.

#### COMPETITIVE PRODUCTS

Aeolus ADW81


Extensive sipes in tread pattern for exceptional mud, snow and ice traction.



Aggressive tread blocks for outstanding snow and mud handling.



Tread pattern promotes self-cleaning and resists stone drilling.







The Sailun S740 is a premium regional drive tire designed with four season traction in mind. This tire is ideal for severe wet, mud, snow and ice conditions because of the enhanced siped tread pattern. The S740 will provide outstanding handling and stability in the most demanding winter driving conditions.

# **FEATURES & BENEFITS:**

- Extensive sipes in tread pattern for exceptional ice and snow traction.
- Aggressive tread blocks for outstanding snow and mud handling.
- Open tread pattern cleans out well in snow and mud conditions.
- 3 Peak Mountain Snowflake denotes a true winter tire.



- REGIONAL TRUCKS
- PICK-UP AND DELIVERY TRUCKS
- TOW TRUCKS
- COLD WEATHER CONDITIONS



Code	Size	LI / SR	PR	T.D.	RIM	O.D.	S.W.	S.L.R.	LCCx1	LCCx2	A.P.
5541271	225/70R19.5	128/126 M	14	21	6.75	32.2	8.9	15.4	3,970	3,750	110
5541270	245/70R19.5	135/133 L	16	21	7.50	33.3	9.8	15.4	4,805	4,540	125

The Sailun S740 premium regional drive tire is one of the first light commercial truck tires to receive the 3 Peak Mountain Snowflake (3PMSF) certification.

# WARRANTY

All Sailun products are covered by an industry leading new 8 year warranty.

# RETREADABILITY

Three Recap Casing Warranty with a Casing Retread Allowance.

\*See Sailun Medium Radial Truck Tire Limited Warranty for complete details.

#### COMPETITIVE PRODUCTS

Bridgestone M729F, Bridgestone M724F, Goodyear G622 RSD

Extensive sipes in tread pattern for exceptional ice and snow traction



Aggressive tread blocks for outstanding snow and mud handling



Open tread pattern cleans out well in snow and mud conditions







The S737SP is a regional pickup and delivery drive tire,

enhanced to extend tire life and improve retreadability with sidewall protection ribs that withstand curb abrasion and sidewall cuts common in the Last Mile Delivery segment. Certified with the three-peak mountain snowflake (3PMS) symbol, the S737SP meets the industry's severe snow service requirements ensuring year-round traction in all weather conditions.

# **FEATURES & BENEFITS:**

- Integrated tie bars reduce irregular wear and promote increased stability.
- Angled lug and siping design improves overall traction and wet grip.
- 3 Peak Mountain Snowflake denotes a true winter tire.
- · Sidewall protector ribs offer curb abrasion resistance



- PICKUP AND DELIVERY TRUCKS
- REGIONAL TRUCKS
- RV'S
- TOW TRUCKS



Code	Size	LI / SR	PR	T.D.	RIM	O.D.	S.W.	S.L.R.	LCCx1	LCCx2	A.P.
5548287	215/75R17.5	135/133 L	16	19	6.00	30.5	8.1	14.1	4,805	4,540	120
5548288	225/70R19.5	128/126 N	14	20	6.75	32.2	8.6	15.0	3,970	3,750	110
5548289	245/70R19.5	136/134 M	16	21	7.50	33.4	9.6	15.5	4,940	4,675	120

Every Sailun S737SP tire is tested for uniformity at the factory to ensure maximum ride comfort and quality performance.

# WARRANTY

All Sailun products are covered by an industry leading new 8 year warranty.

#### RETREADABILITY

Three Recap Casing Warranty with a Casing Retread Allowance.

\*See Sailun Medium Radial Truck Tire Limited Warranty for complete details.

#### COMPETITIVE PRODUCTS

Bridgestone M729F, Sumitomo ST918

# Sidewall protector ribs offer curb abrasion resistance.



Angled lug and siping design improves overall traction and wet grip.



Integrated tie bars reduce irregular wear and promote increased stability.







PREMIUM REGIONAL DRIVE

The Sailun S759 is a premium regional drive tire designed for superior on and off road performance. The open shoulder siped block design in conjunction with the zigzig lugs provide all the traction required for any weather or road condition. The S759 will provide outstanding handling and stability in the most demanding winter driving conditions.

# **FEATURES & BENEFITS:**

- Shoulder block sipes for enhanced ice and snow traction.
- Aggressive tread blocks for outstanding snow and mud handling.
- Open tread pattern cleans out well in snow and mud conditions.
- 3 Peak Mountain Snowflake denotes a true winter tire.



- REGIONAL TRUCKS
- PICK-UP AND DELIVERY TRUCKS
- TOW TRUCKS
- COLD WEATHER CONDITIONS



Code	Size	LI / SR	PR	T.D.	RIM	O.D.	S.W.	S.L.R.	LCCx1	LCCx2	A.P.
5547941	225/70R19.5	128/126 M	14	20	6.75	31.9	8.9	14.9	3,970	3,750	110
5547942	245/70R19.5	135/133 M	16	20	7.50	33.0	9.8	15.4	4,805	4,540	120

Factory testing for uniformity ensures maximum ride comfort and quality performance.

# WARRANTY

All Sailun products are covered by an industry leading new 8 year warranty.

# RETREADABILITY

Three Recap Casing Warranty with a Casing Retread Allowance. \*See Saliun Medium Radial Truck Tire Limited Warranty for complete details.


#### COMPETITIVE PRODUCTS

Continental HDR+ (18/32"), Bridgestone M704 (20/32"), Goodyear G622 (19/32")

Open tread pattern cleans out well in snow and mud conditions.



Aggressive tread blocks for outstanding snow and mud handling.



Shoulder block sipes for enhanced ice and snow traction.









The Sailun S811 is an all-position rib suitable for both on and off-road applications. The S811 was engineered with extended tread life in mind, and designed to deliver class-leading cut and chip resistance.

# **FEATURES & BENEFITS:**

- Four rib design with zigzag patterns for stone protection.
- Deep arrowhead shoulder grooves for maximum traction in rough terrain situations.
- Extra-deep tread design and unique compound for extended tread life.



- REGIONAL TRUCKS
- DUMP TRUCKS
- READY MIX TRUCKS
- REFUSE TRUCKS
- LOGGING TRUCKS



Code	Size	LI / SR	PR	T.D.	RIM	O.D.	S.W.	S.L.R.	LCCx1	LCCx2	A.P.
8245543	9.00R20 ^	144/142 K	16	19	7.00	36.5	10.0	18.8	6,175	5,840	130
8200006	10.00R20 ^	149/146 K	18	21	7.50	41.5	11.0	19.1	7,160	6,610	135
1000645	11.00R20 ^	152/149 K	18	21	8.00	42.7	11.5	19.7	7,830	7,160	135
5543035	11R22.5	148/145 M	16	20	8.25	41.5	11.0	19.3	6,940	6,395	120
5543037	11R24.5	149/146 L	16	21	8.25	43.5	11.0	20.3	7,160	6,610	120

^ Denotes Tube Type

#### QUALITY

Sailun S811 offers a specially formulated tread compound and deeper tread depth for improved tread life ideally suited for off-road and construction applications.

#### WARRANTY

All Sailun products are covered by an industry leading new 8 year warranty.

#### RETREADABILITY

Three Recap Casing Warranty with a Casing Retread Allowance.

\*See Sailun Medium Radial Truck Tire Limited Warranty for complete details.

#### COMPETITIVE PRODUCTS

Bridgestone M853

Four rib design with zigzag patterns for stone protection.



Deep arrowhead shoulder grooves for maximum traction in rough terrain situations.



Extra-deep tread design and unique compound for extended tread life.









The S815 is a mixed service tread featuring a chipresistant compound ideally suited for off-road and construction applications. A zigzag tread pattern design reduces stone retention, while maximizing traction under all applications. Sidewall protectors are engineered to provide an enhanced level of protection to the casing.

# **FEATURES & BENEFITS:**

- Large deep shoulder grooves for improved traction and heat dissipation.
- Interlocking ribs promote improved stability and smoother wear.
- Wide footprint and unique shoulder design for improved stability.
- Specially formulated compound and deep tread depth for improved tread life.
- Stone ejectors protect tire from stone drilling.



- DUMP TRUCKS
- MIX CONCRETE TRUCKS
- REGIONAL TRUCKS
- REGIONAL TRAILERS
- MULTI-AXLE TRAILERS
- SPREAD-AXLE TRAILERS
- DUMP TRAILERS



Code	Size	LI / SR	PR	T.D.	RIM	O.D.	S.W.	S.L.R.	LCCx1	LCCx2	A.P.
8200222	12R22.5	152/148 L	16	21	9.00	42.9	11.8	19.9	7,830	6,940	123

Sailun S815 offers a specially formulated tread compound and deeper tread depth for improved tread life ideally suited for off-road and construction applications.

# WARRANTY

All Sailun products are covered by an industry leading new 8 year warranty.

#### RETREADABILITY


Three Recap Casing Warranty with a Casing Retread Allowance.

\*See Sailun Medium Radial Truck Tire Limited Warranty for complete details.


#### COMPETITIVE PRODUCTS

Bridgestone M853

Large, deep shoulder grooves for improved traction and heat dissipation.



Interlocking lugs promote improved stability and smoother wear.



Specially formulated compound and deep tread depth for improved tread life.









The S817 is a mixed service all-position design featuring a chip and cut resistant compound ideally suited for off-road and construction applications. The tread void opening and groove angles reduce stone retention, while maximizing stability. The tread to void ratio optimizes both traction and mileage these applications require.

# **FEATURES & BENEFITS:**

- Solid shoulder for scrub resistance.
- Interlocking ribs promote smooth wear and extend mileage.
- Wide footprint and unique shoulder design for improved stability.
- Optimized tread void angle to reduce stone retention.
- Specially formulated compound for cut/chip resistance.

- DUMP TRUCKS
- MIX CONCRETE TRUCKS
- REGIONAL TRUCKS
- REGIONAL TRAILERS
- MULTI-AXLE TRAILERS
- SPREAD-AXLE TRAILERS
- DUMP TRAILERS





Code	Size	LI / SR	PR	T.D.	RIM	O.D.	S.W.	S.L.R.	LCCx1	LCCx2	A.P.
5548254	11R22.5	146/143 L	16	21	8.25	41.7	11.0	19.3	6,610	6,005	120
5548255	11R24.5	149/146 L	16	21	8.25	43.7	11.0	20.3	7,160	6,610	120
5548256	255/70R22.5	140/137 L	16	20	7.50	36.6	10.0	17.1	5,510	5,070	120
5548257	275/70R22.5	148/145 K	18	21	8.25	37.7	10.8	17.6	6,940	6,395	130
5548258	315/80R22.5	161/157 G	20	20	9.00	42.4	12.3	19.7	10,200	9,090	130

Every Sailun S817 tire is tested for uniformity at the factory to ensure maximum ride comfort and quality performance.

#### WARRANTY

All Sailun products are covered by an industry leading new 8 year warranty.

#### RETREADABILITY

Three Recap Casing Warranty with a Casing Retread Allowance. \*See Salun Medium Radial Truck Tire Limited Warranty for complete details.


#### COMPETITIVE PRODUCTS

Bridgestone M853, Continental HSR3

Stone Ejectors to prevent stone retention and casing damage.



Tread design optimized for both traction and long life.



Wide shoulder construction to resist scrub wear.









The Sailun S826 wide base tire delivers exceptional performance in mixed service applications. The S826 is engineered with a 4-belt package to deliver superior resistance to shocks and penetrations. Its aggressive tread design provides excellent traction off-road and on. The S826 features wide circumferential grooves which deliver enhanced wet traction. The tread grooves are engineered with "stone ejectors" to prevent stone drilling for a long casing life and improved retreadability. The S826 is designed to handle severe service applications such as heavy construction, dump trucks, ready-mix trucks and regional trucks.

# **FEATURES & BENEFITS:**

- Interlocking lugs promote improved stability and smoother wear.
- Stone ejectors protect tire against stone drilling
- Wide footprint and unique shoulder design for improved stability.
- Specially formulated compound for improved tread life.

- DUMP TRUCKS
- REFUSE TRUCKS
- READY MIX TRUCKS
- REGIONAL TRUCKS





Code	Size	LI / SR	PR	T.D.	RIM	O.D.	S.W.	S.L.R.	LCCx1	LCCx2	A.P.
4121165	385/65R22.5	160 K	20	22	11.75	42.2	15.1	19.8	9,920	N/A	130
5542973	425/65R22.5	165 K	20	22	12.25	44.3	16.6	20.3	11,400	N/A	120

Interlocking lugs promote improved stability and smoother wear.

Stone ejectors protect tire against stone drilling.

Specially formulated compound for improved tread life.













The S825 is an all-position mixed service tire, engineered with a rubber compound that resists high-scrub and off-road applications. Stone ejector buttons reduce tire damage, and angled tread blocks are designed to deliver excellent wet traction.



# **FEATURES & BENEFITS:**

- Wide footprint and unique shoulder design for improved stability.
- Interlocking lugs promote improved stability and smoother wear.
- Specially formulated compound for improved tread life.
- Stone ejectors protect tire against stone drilling.

- DUMP TRUCKS
- REFUSE TRUCKS
- MIX CONCRETE TRUCKS
- REGIONAL TRUCKS



Code	Size	LI / SR	PR	T.D.	RIM	O.D.	S.W.	S.L.R.	LCCx1	LCCx2	A.P.
1001333	445/65R22.5	168 K	20	21	13.00	45.3	17.5	20.7	12,300	N/A	120

The Sailun guarantee; a consistently uniform wide base tire with extra strong casing designed for durability.

#### WARRANTY

All Sailun products are covered by an industry leading new 8 year warranty.

#### RETREADABILITY

Three Recap Casing Warranty with a Casing Retread Allowance.

\*See Sailun Medium Radial Truck Tire Limited Warranty for complete details.

#### COMPETITIVE PRODUCTS

Goodyear G296 MSA, Bridgestone M854/M844

Interlocking lugs promote improved stability and smoother wear.



Stone ejectors protect tire against stone drilling.



Specially formulated compound for improved tread life.









# ON/OFF-ROAD TRACTION

The S758 is designed for severe off-road traction applications. With an extra-deep 31/32" tread depth and a rubber compound engineered to resist the most demanding environments, the S758 is ideal for construction, logging, and off-road environments. Stone ejectors resist the damages caused by stone retention, and an open shoulder with tapered sidewalls aid in lateral stability.

# **FEATURES & BENEFITS:**

- Open groves to maximize self-cleaning.
- Stone ejectors protect tire against stone drilling.
- Extra deep tread (31/32") tread depth.
- M&S lug pattern designed specifically for on and off road applications.



- DUMP TRUCKS
- LOGGING TRUCKS
- MIX CONCRETE TRUCKS



Code	Size	LI / SR	PR	T.D.	RIM	O.D.	S.W.	S.L.R.	LCCx1	LCCx2	A.P.
5543059	11R22.5	146/143 K	16	31	8.25	42.2	10.9	19.6	6,610	6,005	120
5543060	11R24.5	149/146 K	16	31	8.25	43.9	10.9	20.6	7,160	6,610	120

Every Sailun S758 tire is tested for uniformity at the factory to ensure maximum ride comfort and quality performance.

#### WARRANTY

All Sailun products are covered by an industry leading new 8 year warranty.


#### RETREADABILITY

Three Recap Casing Warranty with a Casing Retread Allowance. \*See Saiun Medium Radial Truck Tire Limited Warranty for complete details.

#### COMPETITIVE PRODUCTS

Bridgestone M775

Stone ejectors protect tire against stone drilling.



Open groves to maximize self-cleaning; extra-deep tread (31/32") tread depth.



M&S lug pattern designed specifically for on and off-road applications.









The Sailun S917 drive tire has been engineered to perform in demanding off-road conditions such as mining, construction and logging applications. The S917 features an aggressive multi-lug tread design for exceptional off-road traction and an enhanced rubber compound to resist cuts and chunking. Open shoulder ribs deliver superior stability and resistance to uneven wear. The S917's deep 31/32" tread depth provides long tread life and an exceptional cost per mile.

# **FEATURES & BENEFITS:**

- Aggressive multi-lug design.
- Deep tread depth for excellent tread life.
- Open shoulder design for excellent traction.



- LOGGING TRUCKS
- READY MIX TRUCKS
- REFUSE TRUCKS
- DUMP TRUCKS







Code	Size	LI / SR	PR	T.D.	RIM	O.D.	S.W.	S.L.R.	LCCx1	LCCx2	A.P.
8256851	11R22.5	148/145 G	16	31	8.25	42.1	10.9	19.6	6,940	6,390	123
1001252	11R24.5	149/146 G	16	31	8.25	43.9	11.0	20.6	7,160	6,610	120
1001337	12R22.5	152/149 G	18	31	9.00	43.5	12.1	20.2	7,830	7,160	135
8246837*	12.00R24*	160/157 F	20	32	8.50	48.7	12.4	22.8	9,920	9,090	120

^ Denotes Tube Type

#### QUALITY

Every Sailun S917 tire is tested for uniformity at the factory to ensure maximum ride comfort and quality performance.

#### WARRANTY

# All Sailun products are covered by an industry leading new 8 year warranty

# RETREADABILITY

Three Recap Casing Warranty with a Casing Retread Allowance. \*See Salun Medium Radial Truck Tire Limited Warranty for complete details.


#### COMPETITIVE PRODUCTS

Bridgestone L320, Sumitomo ST900

#### Aggressive multi-lug design



# Deep tread depth for excellent tread life



Open shoulder design for excellent traction









# MIXED SERVICE DRIVE

The Sailun SDM80 tire is engineered for high scrub mixed service applications. The stabilized shoulder and tread block design provide resistance to scrub wear in operations with copious twisting and turning. The stone protectors at the base of the tread void aide in reducing stone damage. The SDM80 is designed to handle severe service applications such as heavy construction, dump trucks, ready-mix trucks and waste trucks.

# **FEATURES & BENEFITS:**

- Designed for highway and mixed road surfaces.
- Stabilized tread design to minimize scrub wear.
- Open shoulder for traction in all conditions.
- Stone protectors for extended casing life and retreadability.



- DUMP TRUCKS
- REFUSE TRUCKS
- READY MIX TRUCKS
- REGIONAL TRUCKS



Code	Size	LI / SR	PR	T.D.	RIM	O.D.	S.W.	S.L.R.	LCCx1	LCCx2	A.P.
6690001	11R22.5	146/143L	16	26	8.25	41.5	11.0	19.3	6,610	6,005	120
6690000	315/80R22.5	156/153K	20	26	9.00	42.5	12.3	19.9	8,820	8,045	125

Every SDM80 is tested at the factory to ensure maximum ride comfort and quality performance.

#### WARRANTY

All Sailun products are covered by and industry leading 8-year warranty.

# RETREADABILITY

Three Recap Casing Warranty with a Casing Retread Allowance. \*See Salun Medium Radial Truck Tire Limited Warranty for complete details.

#### COMPETITIVE PRODUCTS

Bridgestone M870 Sumitomo ST900

## Stone Protectors to extend casing life



# Open Shoulder for excellent traction



Wide tread foot print and solid lugs for scrub resistance





<b>TIRE SIZE</b>		PA	380	415	450	480	520	550	
		KG	55	60	65	<b>70</b> 1500	<b>75</b> 1550	80 1600(E) 124	
215/75R17.5	DUAL	LB				1500 3305 1600	<u>1550</u> 3415 1650	1600(E) 124 3525(E) 124 1700(E) 126	
	SINGLE	LB				3525 1900	<u>3640</u> 1950	3750(E) 126	
235/75R17.5	DUAL	LB				4190 2000	<u>4300</u> 2060	2000(E) 132 4410(E) 132 2120(E) 134	
	SINGLE	LB				4410	4510	4675(E) 134 2000(E) 132	
245/70R17.5	DUAL	KG LB				1900 4190	1950 4300	4410(E) 132 2120(E) 134	
	SINGLE	KG LB				2000 4410	2060 4510	4675(E) 134 1360(E) 119	
225/70R19.5	DUAL	KG LB			1180(D) 114 2600(D) 114	1230 2720	1300 2860	3000(E) 119	
223/70R19.5	SINGLE	LB KG	-		1250(D) 116 2755(D) 116	1310 2895	<u>1380</u> 3040	1450(E) 121 3195(E) 121	
045/20010 5	DUAL	KG LB			1320 2910	1390 3070	1460 3220	1550 3415	
245/70R19.5	SINGLE	KG LB			1400 3085	1480 3265	1550 3425	1650 3640	
	DUAL	KG			1450 3195	1560 3430	1640 3600	1700 3750	
265/70R19.5	SINGLE	KG LB			1550 3415	1660 3650	1740 3830	1800 3970	
	DUAL	KG			3413	1750(D) 127	1830	1910	
9.00R20	SINGLE	KG				3860(D) 127 1850(D) 129	4045 1940	4230 2030	
	DUAL	LB KG				4080(D) 129 1990	4280 2080	4480 2160	
10.00R20	SINGLE	LB KG				4380 2050	4580 2160	4760 2260	
	DUAL	LB KG				4530 2170	4770 2260	4990 2350	
11.00R20	SINGLE	LB KG				4780 2240	4990 2360	5190 2470	
		LB KG				4940 1480	5200 1550	5450 1610	
9R22.5	DUAL	LB				3270 1530	3410 1610	3550	
	SINGLE	LB				3370 1750	<u>3560</u> 1830	3730	
10R22.5	DUAL	LB				3860 1850	4045 1940	4230 2030	
	SINGLE	LB				4080	4280	4480	
11R22.5	DUAL	LB				1990 4380	2080 4580	2160 4760	
	SINGLE	KG LB				2050 4530	2160 4770	2260 4990	
12R22.5	DUAL	KG LB				2170 4780	2260 4990	2350 5190	
12112210	SINGLE	KG LB				2240 4940	2360 5200	2470 5450	
315/80R22.5	DUAL	KG LB					2420 5345	2575 5675	
313/60H22.3	SINGLE	LB KG					2660 5875	2800 6175	
205/70022 5	DUAL	KG LB					2230 4925	2360 5205	
305/70R22.5	SINGLE	KG LB					2450 5410	5205 2575 5675	
	DUAL	KG LB				2100 4630	2200 4860	2300 5070	
295/80R22.5	SINGLE	KG LB				2310 5090	2420 5340	2500 5510	
	DUAL	KG LB				1860 4095	1950 4300	2060 4540	
295/75R22.5	SINGLE	KG				2040 4500	2140 4725	2240 4940	
	DUAL	KG					4720	2180 4805	
275/70R22.5	SINGLE	KG LB						2360 5205	
	DUAL	KG			1550	1630	1710	1800	
255/70R22.5	SINGLE	KG			3415 1650	3585 1730	3765 1820	3970 1900	
	DUAL	LB KG			3640	3815	4005	4190	
385/65R22.5	SINGLE	LB KG			2750	2880	3060	3150	
	DUAL	LB KG			6060	6380	6720	6940	
425/65R22.5	SINGLE	LB KG			3270	3430	3640	3750	
	DUAL	LB KG			7210	7590	7990	8270	
445/65R22.5	SINGLE	LB KG			3540	3720	3950	4125	
	DUAL	LB KG			7800	8230	8660	9090	
445/50R22.5	SINGLE	LB KG			2800	2980	3150	3320	
	DUAL	LB KG			6175	6570 2780	<u>6940</u> 2860	7310 3020	
12.00R24		LB KG				6120 2870	6390 3020	6650 3170	
	SINGLE	LB KG				6330 2110	6660 2210	6980 2300	
11R24.5	DUAL	LB				4660 2190	4870 2300	5070 2410	
	SINGLE	LB				4820	5070 1970	5310 2060	
285/75R24.5	DUAL	LB					<u>4340</u> 2160	4540	
	SINGLE	LB	1090	1130	1180/D) 114	1250	4770 1290	4940 1360(E) 119	
ST235/80R16	DUAL	LB	2400	2510	1180(D) 114 2600(D) 114 1360(D) 119	2760	2870	3000(E) 119	
	SINGLE	KG LB	1235 2730	1290 2870	1360(D) 119 3000(D) 119 1280(D) 117	1420 3140	1475 3260	1550(E) 123 3420(E) 123	
ST235/85R16	DUAL	KG LB	1165 2560	1220 2690	1280(D) 117 2830(D) 117	1340 2950	1385 3060	1450(E) 121 3200(E) 121	
	SINGLE	KG LB	1320 2910	1385 3060	1450(D) 121 3200(D) 121	1525 3360	1580 3480	1650(E) 125 3640(E) 125	
ST225/75R15	DUAL	KG LB							
JIZZJ//JRIJ	SINGLE	KG LB	1030 2270	1060 2335	1150(D) 113 2535(D) 113	1190 2620	1235 2720	1235(E) 117 2830(E) 117	
			÷				•		

\* Every effort has been made to verify the accuracy of the listed specifications. TBC Corporation and TBC Brands cannot be held responsible for any discrepancies, and as such, the information should be considered as approximate.

590	620	655	690	720	760	790	825	860	900
85 1650	<b>90</b> 1700	95 1750(F) 127	100 1800	<b>105</b> 1850	110 1900(G) 130	<b>115</b> 1950	<b>120</b> 2000	125 2060(H) 133	130
3640 1750	3750 1800	3860(F) 127 1850(F) 129	<u>3970</u> 1900	4080 1950	4190(G) 130 2000(G) 132	1950 4300 2060	4410 2120	4540(H) 133 2180(H) 135	
3860	3970 2120	4080(F) 129 2180(F) 135	4190 2240	4300 2300	4410(G) 132 2360(G) 138	4540 2430	4675	4805(H) 135 2575(H) 141	
4510 2180	4675 2240	4805(F) 135 2300(F) 137	4940 2360	5070 2430	5205(G) 138 2500(G) 140	5355 2575	5510 2650	2375(H) 141 5675(H) 141 2725(H) 143	
4805	4940	5070(F) 137	5205	5355	5510(G) 140	5675	5840	6005(H) 143	
2060 4510	2120 4675	2180(F) 135 4805(F) 135	2240 4940	2300 5070	2360(G) 138 5205(G) 138	2430 5355	2500 5510	2575(H) 141 5675(H) 141	
2180 4805	2240 4940	2300(F) 137 5070(F) 137	2360 5205	2430 5355	2500(G) 140 5510(G) 140	2575 5675	2650 5840	2725(H) 143 6005(H) 143	
<u>1410</u> 3115	1470 3245	1550(F) 123 3415(F) 123	1580 3490	<u>1640</u> 3615	1700(G) 126 3750(G) 126	<u>1750</u> 3855	1800(H) 128 3970(H) 128		
1500 3315	1570 3450	1650(F) 125 3640(F) 125	1690 3715	1740 3845	1800(G) 128 3970(G) 128	1860 4100	1900(H) 130 4190(H) 130		
1590 3515	1660 3655	1750(F) 127 3860(F) 127	1790 3940	1850 4075	1950(G) 131 4300(G) 131	1970 4345	2060(H) 133 4540(H) 133		
1700 3740	1770 3890	1850(F) 129 4080(F) 129	1900 4190	1970 4335	2060(G) 133 4540(G) 133	2095 4620	2180(H) 135 4805(H) 135		
1780 3930	1860 4095	1950 4300	2000 4405	2000 4415	2120(G) 134 4675(G) 134	4020	4000(11) 100		
1900 4180	1970 4355	2060 4540	2130 4685	2200 4850	2300(G) 137 5070(G) 137				
2000(E) 132	2080	2160	2240(F) 136 4940(F) 136	2300	2360 5220	2430(G) 139	2505	2575(H) 141 5675(H) 141	
4410(E) 132 2120(E) 134 4675(E) 134	4585 2200	4760 2280	2360(F) 138	5080 2430	2500	5355(G) 139 2575(G) 141	5515 2650	2725(H) 143	
2250	4850 2360(F) 138	5025 2460	5205(F) 138 2560	5360 2650(G) 142	5515 2680	5675(G) 141 2710	5840 2725(H) 143	6005(H) 143 2865	3000(J) 146
4950 2370	5205(F) 138 2500(F) 140	5415 2600	5625 2700	5840(G) 142 2800(G) 144	5895 2870	5950 2940	6005(H) 143 3000(H) 146	6310 3125	6610(J) 146 3250(J) 149
5220 2440	5510(F) 140 2575(F) 141	5730 2630	5950 2680	6175(G) 144 2725(G) 143	6320 2840	6465 2960	6610(H) 146 3075(H) 147	6890	7160(J) 149
5390 2580	5675(F) 141 2725(F) 143	5785 2820	5895 2910	6005(G) 143 3000(G) 146	6265 3120	6525 3240	6780(H) 147 3350(H) 150		
5690 1670	6005(F) 143 1750(E) 127	6205 1820	6405 1890	6610(G) 146 1950(F) 131 4300(F) 131 2060(F) 133 4540(F) 133	6870 2010	7130 2070	3350(H) 150 7390(H) 150 2120(G) 134		
3690 1760	3860(E) 127 1850(E) 129	4005 1920	4150 1990	4300(F) 131 2060(F) 133	4425	4550 2180	4675(G) 134 2240(G) 136		
3890	4080(E) 129 2080	4235	4390 2240(F) 136	4540(F) 133 2300	2120 4675 2360	4810 2430(G) 139	4940(G) 136		
2000(E) 132 4410(E) 132 2120(E) 134	4585 2200	4760 2280	4940(F) 136 2360(F) 138	5075 2430	5210 2500	5355(G) 139 2575(G) 141			
2120(E) 134 4675(E) 134	4850 2360(F) 138	5025 2460	5205(F) 138	5360	5515 2680	5675(G) 141	2725(H) 143		
2250 4950	5205(F) 138	5415	2560 5625	2650(G) 142 5840(G) 142	5895	2710 5950 2940	6005(H) 143		
2370 5220	2500(F) 140 5510(F) 140	2600 5730	2700 5950	2800(G) 144 6175(G) 144 2725(G) 143	2870 6320	6465	3000(H) 146 6610(H) 146		
2440 5390	2575(F) 141 5675(F) 141	2630 5785	2680 5895	6005(G) 143	2840 6265	2960 6525	3075(H) 147 6780(H) 147		
2580 5690	2725(F) 143 6005(F) 143	<u>2820</u> 6205	2910 6405	3000(G) 146 6610(G) 146	3120 6870	3240 7130	3350(H) 150 7390(H) 150		
<u>2650</u> 5840	2750 6070	2900(G) 145 6395(G) 145	2970 6545	<u>3070</u> 6770	3150(H) 148 6940(H) 148	<u>3270</u> 7210	3450(J) 151 7610(J) 151	3590 7910	3750(L) 154 8270(L) 154
<u>2910</u> 6415	3030 6670	3150(G) 148 6940(G) 148	3260 7190	3370 7440	3450(H) 151 7610(H) 151	3590 7920	3750(J) 154 8270(J) 154	3940 8690	4125(L) 157 9090(L) 157
2440 5375	2540 5595	2650 5840	2730 6025	2830 6235	3000(H) 146 6610(H) 146	3010 6640	3150(J) 148 6940(J) 148	3250 7160	3350 (L) 150 7390(L) 150
2680 5905	2790 6150	2900 6395	3000 6620	3110 6850	3250(H) 149 7160(H) 149	3310 7300	3450(J) 151 7610(J) 151	3550 7830	3650(L) 153 8050(L) 153
2400 5305	2500 5525	<u>2650</u> 5840	2690 5945	2790 6150	2900 6395	2980 6550	3075(H) 147 6780(H) 147	3150 6950	3250(J) 149 7160(J) 149
2640 5830	2750 6070	<u> </u>	2960	3070	3150 6940	3270 7200	3350(H) 150 7390(H) 150	3460	3550(J) 152
2130	2220	2300(F) 137	6535 2390	6760 2470	2575(G) 141	2630	2725(H) 143	7640	7830(J) 152
4690 2340	4885 2440	5070(F) 137 2500(F) 140	5260 2620	5440 2710	5675(G) 141 2800(G) 144	5795 2890	6005(H) 143 3000(H) 146		
5155 2240	5370 2300	5510(F) 140 2360	5780 2430	5980 2500	6175(G) 144 2575	6370 2650	6610(H) 146 2725	2800	2900(J) 145
4940 2430	5070 2500	5205 2575	5355 2650	5510 2725	5675 2800	5840 2900	6005 3000	6175 3075	6395(J) 145 3150(J) 148
5355 1860	5510 1940	5675 2000	5840 2020	6005 2090	6175 2120(G) 134	6395 2230	6610 2300(H) 137	6780 For this size	6940(J) 148
<u>4110</u> 1980	4275 2060	<u>4410</u> 2120	4455 2220	4610 2300	4675(G) 134 2360(G) 138	<u>4915</u> 2450	5070(H) 137 2500(H) 140	max inflation is	
4370	4550	4675	4895	5065	5205(G) 138	5400	5510(H) 140	116 psi (800 kPa)-	
3350	3470	3650	3740	3850	4000	4100	4250(J) 158		4500(L) 160
7350	7650	8050	8230	8510	8820	9050	9370(J) 158		9920(L) 160
3980	4130	4250	4440	4580	4750(J) 162	4880	5150(L) 165		
8740	9100	9370	9790	10100	4750(J) 162 10500(J) 162	10700	11400(L) 165		
4200	4470	4620(円) 161	4900	4060	5150	5200	5600/1 \ 169		5800(M) 160
4320 9480	4470 9870	4620(H) 161 10200(H) 161	4820 10600	4960 11000	5150 11400	5290 11700	5600(L) 168 12300(L) 168		5800(M) 169 12800(M) 169
0.107		0010	0070		4056(1) 155		4005(1) 151		
3480 7680	3640 8030	3810 8390	3970 8740	4120 9090	4250(J) 158 9370(J) 158	4430 9780	4625(L) 161 10200(L) 161		
3140 6910	3250 7160	3350(G) 150 7390(G) 150	3450 7610	3550 7830	3650(H) 153 8050(H) 153	3760 8300	3875(J) 155 8540(J) 155		
3300 7280	3440 7580	3650(G) 153 8050(G) 153	3770 8310	3890 8570	4000(H) 156 8820(H) 156	4130 9100	4250(J) 158 9370(J) 158		
2390 5260	2500(F) 140 5510(F) 140	2580 5675	2660 5840	2725(G) 143 6005(G) 143	2820 6205	2910 6405	3000(H) 146 6610(H) 146		
2520 5550	2650(F) 142 5840(F) 142	2770	2890 6350	3000(G) 146 6610(G) 146	3080 6790	3160 6970	6610(H) 146 3250(H) 149 7160(H) 149		
2150 4740	<u>2240</u> 4930	2360(F) 138 2360(F) 138 5205(F) 138 2575(F) 141 5675(F) 141	2410 5310	2490 5495	2575(G) 141 5675(G) 141	2660 5860	2800(H) 144 6175(H) 144 3075(H) 147		
2360 5210	2460 5450	2575(F) 141 5675(F) 141	2650 5835	2740 6040	2800(G) 144 6175(G) 144	2920 6440	3075(H) 147 6780(H) 147		
1400 3085	1450 3195	1500(F) 122 3305(F) 122	1550 3415	1600 3525	1650(G) 125 3640(G) 125	5110	0.00(11) 147		
1600	1650	3305(F) 122 1700(F) 126 3750(F) 126	1750	1800	1850(G) 129				
3525 1500	3640 1550 2415	1600(F) 126	3860 1650	3970 1700	4080(G) 129 1750(G) 127 2860(C) 127				
3305 1700	3415 1750	1600(F) 124 3525(F) 124 1800(F) 128 3970(F) 128	3640 1850	3750 1900	3860(G) 127 2000(G) 132 4400(C) 122				
3750	3860	397U(F) 128	4080	4190	4400(G) 132				
1320	1360	1450 (F) 121							
2910	3000	3195 (F) 121							

RADIAL PLY TIRES FOR TRUCKS, BUSES AND TRAILERS USED IN NORMAL HIGHWAY SERVICE TIRES MOUNTED ON 15 DEGREE DROP CENTER RIMS, EXCEPTION 20" AND 24" RIM DIAMETERS MOUNTED ON FLAT BEAD RIMS

GOSAILUN.COM 61

Letters in parentheses denote Load Range for which Bold Face loads are maximum. International Load Index numbers are shown after Load Range. Load and Inflation may vary for different speeds. Reference TRA or ETRTO book. For rim and wheel load information, reference TRA or ETRTO book. ALWAYS USE APPROVED TIRE AND RIM COMBINATIONS FOR DIAMETERS AND CONTOURS. REFERENCE TRA OR ETRTO BOOK FOR APPROVED TIRE AND RIM COMBINATIONS.

# **SAILUN** MEDIUM RADIAL TRUCK LIMITED WARRANTY

Applies to tires purchased on or after March 1, 2022

#### ELIGIBILITY

This limited warranty provides two separate coverage benefits: (1) a limited warranty with respect to defects in material, workmanship or design; and (2) a limited radial casing retread warranty. The limited warranty with respect to defects in material, workmanship or design has a full replacement period (minus taxes and some associated costs) and a prorated period. You are eligible for the Sailun Medium Radial Truck Tire ("Tire") limited warranty benefits if you purchased the Tire on or after March 1, 2020. And, in addition, you are the original owner of this Tire, it bears the prescribed Department of Transportation (DOT) identification number, it has been continuously installed on the vehicle on which it was originally installed, and no warranty exclusion or exception applies.

#### LIMITED WARRANTY AGAINST DEFECTS-NON-PRORATED

Sailun Tire Americas (STA) shall replace an eligible Sailun Medium Radial Truck Tire covered by this limited warranty that becomes unserviceable due to a defect in design, workmanship, or material **during** the first 50% of the original usable tread life (defined as the original tread depth minus 2/32") with a comparable new Sailun tire without charge for the Tire. If a new comparable Sailun Medium Radial Truck Tire is not available, STA shall replace it with a comparable tire marketed by TBC Corporation, a distributor of Sailun tires, without charge for the Tire. Fees and/or taxes associated with the mounting and balancing of the replacement tire may apply. Please see the service provider for cost details.

#### LIMITED WARRANTY AGAINST DEFECTS-PRORATED

STA shall replace an eligible Sailun Medium Radial Truck Tire covered by this limited warranty that becomes unserviceable due to a defect in design, workmanship, or material **after** the first 50% of the original tread life on a prorated basis. The amount of the allowance is determined based on the percentage of the original "Useable Tread" remaining when the tire is presented for adjustment. The percentage allowance is applied to the purchase price of a comparable new Sailun Medium Radial Truck Tire or other comparable tire brand marketed by TBC Corporation. You are responsible for paying for the price of the warranty replacement tire after the appropriate warranty allowance is deducted plus the charges for mounting and balancing the replacement tire as well as any applicable fees and/or taxes. The benefits of this limited warranty for defects in design, material and workmanship terminate once the Useable Tread of a Sailun Medium Radial Truck Tire has been exhausted or eight (8) years from date of manufacture indicated on the tire, whichever is earlier.

#### **COMPUTING REMAINING USEFUL TREAD**

The remaining "Useful Tread" of your Sailun Medium Radial Truck Tire is computed as a percentage of the original tire's usable tread depth. These depths vary by tire size. The original usable tread does not include the last 2/32nd inch (1.6 millimeters) of tread depth because tires become unsafe for use and must be replaced to avoid accident or injury when the tread depth remaining is 2/32" or less. Because tires do not always wear evenly, tread depth may vary depending where on the tire's tread depth is measured. The lowest depth on the tire is used to determine the remaining tread life for purposes of warranty replacement.

#### LIMITED RADIAL CASING RETREAD WARRANTY

The Limited Radial Casing Retread Warranty terminates after an eligible Tire has been retreaded three (3) times or eight (8) years after the manufacture date on the Tire, whichever occurs first. TBC Corporation will apply a radial casing warranty allowance to the purchase price of a new Sailun Medium Radial Truck Tire or a comparable new tire if your Sailun Medium Radial Truck Tire cannot be retreaded due defects in design, workmanship or materials prior to termination of this Limited Radial Casing Retread Warranty. The number of times the Tire has been retreaded must be clearly identified on the casing sidewall. The limited retread warranty coverage of the radial casing of your new Sailun Medium Radial Truck Tire may continue beyond the end of the tire's original useful tread life. **Exclusion:** Sailun Medium Radial Truck used in off-highway service (such as mining & logging) **are excluded** and the tires are not covered under this Limited Radial Casing Retread Warranty. TBC Corporation will provide the following predetermined radial casing allowances for the first retread if this limited warranty applies:

TIRE SIZE	CASING ALLOWANCE
235/85R16, 215, 235/75R17.5	\$15.00
225, 245, 265/70R19.5	\$30.00
255, 275/70R22.5	\$65.00
10R22.5	\$45.00
11R22.5, 295/75R22.5	\$65.00
12R22.5	\$70.00
11R24.5	\$70.00
285/75R24.5	\$75.00
315/80R22.5	\$70.00
385/65R22.5	\$75.00
425, 445/65R22.5	\$80.00
445/50R22.5*	\$80.00

# Casing value is reduced by 50% of the above values after the second retread.

\*445/50R22.5 casing warranty up to the point of buff for second retread.

#### **DEFINITION OF A COMPARABLE TIRE**

For the purposes of your limited warranty against defects in design, workmanship, and materials and the limited radial casing warranty, a "comparable" tire will be supplied if a matching new Sailun Medium Radial Truck Tire is out of production or is unavailable when the Tire is presented for warranty replacement. In which case, the warranty replacement tire may be substituted and will be a tire of equal price, quality and construction. A comparable tire may also have a different sidewall or tread configuration. If the purchaser requests a higher-priced replacement tire instead, the purchaser must pay the price difference for the "upgrade" after the appropriate prorated allowance has been deducted.

#### WARRANTY EXCLUSIONS AND LIMITATIONS (NON-ELIGIBILE)

The exclusions and limitations on the applicability of this limited warranty with respect to defects in material, workmanship or design set forth in this section and other sections should be read carefully because they may determine whether you are entitled to a warranty replacement or a warranty replacement allowance. The limited warranty with respect to defects in material, workmanship or design provided for the Sailun Medium Radial Truck tire you purchased does not apply if the tire failed because of any one of the following:

- tires installed on a vehicle registered or normally used outside the United States
- the tire was transferred to another vehicle after it was originally installed
- the tire is branded as "Blemish" or "NA" or the molded DOT number has been removed or disfigured

- the tire was repaired only with a self-vulcanizing plug, improper section repairs or in a manner that does not comply with U.S. Tire Manufacturers Association standards
- tire failures caused by road hazard, potholes, or collision damage
- vandalism, theft, off-road use, long-term improper storage or other abuse
- improper mounting procedures or applications
- over and under inflation, overloading, or failure to maintain proper tire
   pressure
- addition of liquids, solids or gases (other than air, nitrogen, carbon dioxide) such as sealers or balancing materials
- ozone or weather cracks or checking occurring four (4) years after the date of purchase or, if that proof is not available, four (4) years after the DOT serial date
- mechanical failures of the vehicle on which the tires was originally installed, improper alignment, or brake and shock failure of said vehicle
- the rim on which the tire is mounted is defective or fails
- tires with "irregular tread wear" (which is defined as a tread groove depth differences of 2/32nds of an inch or more on the same tire)
- tires submitted for ride disturbance complaints after 2/32" of tread wear or 12 months from date of purchase, whichever occurs first

NOTE: THIS WARBANTY GIVES YOU SPECIFIC RIGHTS WHICH VARY FROM STATE TO STATE. SOME STATES DO NOT ALLOW THE EXCLUSION OR LIM-ITATION OF INCIDENTAL OR CONSEQUENTIAL DAMAGE OR HOW LONG AN IMPLIED WARRANTY MAY LAST SO CERTAIN LIMITATIONS OR EX-CLUSIONS HEREIN MAY NOT APPLY TO YOU. HOWEVER, TO THE EXTENT PERMITTED BY THE LAWS OF YOUR STATE, SAILUN AND TBC CORPORA-TION DISCLAIM ALL WARRANTIES EXPRESS OR IMPLIED OTHER THAN THE WARRANTIES STATED IN THIS LIMITED WARRANTY, INCLUDING BUT NOT LIMITED TO THE IMPLIED WARRANTIES OF MERCHANTABILITY AND FITNESS FOR A PARTICULAR PURPOSE. ANY IMPLIED WARRAN-TY OF MERCHANTABILITY, FITNESS FOR A PARTICULAR PURPOSE OR OTHERWISE IS LIMITED IN DURATION AND EXPIRES WHEN THE TIRE'S USEABLE TREAD IS EXHAUSTED AS SPECIFIED IN THIS LIMITED WAR-RANTY. TO THE EXTENT PERMITTED BY LAW, THIS WARRANTY DOES NOT COVER AND EXPRESSLY EXCLUDES ANY COVERAGE OR LIABILITY FOR PUNITIVE DAMAGES, FOR LOSS OF TIME, INCONVENIENCE, LOSS OF USE OF YOUR VEHICLE OR TIRE, LOST PROFITS, OR ANY OTHER INCI-DENTAL OR CONSEQUENTIAL DAMAGES. THIS IS THE ONLY WARRANTY THAT APPLIES TO THE SAILUN MEDIUM TRUCK TIRES PURCHASED BY YOU AND SUPERSEDES AND REPLACES THE TERMS OF ANY PREVIOUS WARRANTY. NOTHING IN THIS LIMITED WARRANTY IS INTENDED TO BE A REPRESENTATION THAT TIRE FAILURES CANNOT OCCUR. SAILUN AND/ OR TBC CORPORATION NEITHER ASSUMES NOR EXTENDS, NOR AUTHO-RIZES ANY OTHER PERSON OR ENTITY TO ASSUME OR EXTEND ON ITS BEHALF, ANY OTHER OR DIFFERENT WARRANTY OBLIGATION. This Limited Warranty is the entire warranty given by STA. - The complete obligations are set forth herein. No one has the authority to imply, suggest, agree, represent, warranty or promise anything contrary to the terms of this Limited Warranty.

#### **OWNERS OBLIGATIONS**

To make a claim under this Limited Warranty, you must present the warranted tire to an authorized Sailun Medium Radial Truck Tire dealer for adjustment along with the following items: proof of purchase showing that you purchased the Tire and the vehicle on which the Tire was originally installed. Your original invoice when you purchased the Tire should contain this information. You are responsible for payment for any extra products, services, or upgrades, including any fees and taxes related thereto, that you request that are not covered by the Limited Warranty.

#### ADJUSTMENT PROCEDURE

Please contact the original retailer from whom the tire was purchased to inspect the tire and review the warranty claim. If the retailer is not accessible, you may call 1-800-238-6469 and speak to TBC Corporation's Consumer Relations department. A product Warranty Specialist will confirm the Sailun Tire, and discuss your tire issue with you based on the Sailun Limited Warranty. They will find a Sailun Medium Radial Truck Tire dealer nearest you to whom you may take your Sailun Medium Radial Truck Tire for inspection and any applicable warranty adjustment.

Because TBC Corporation values customer service, TBC Corporation will work with the tire dealer to supply a replacement Sailun Medium Radial Truck Tire or comparable tire in an efficient manner.

#### IMPORTANT SAFETY INFORMATION

Although any tire, no matter how well constructed, may fail due to many reasons, including but not limited to, road hazards like nails, pot holes or road debris and improper installation, maintenance or service, which could create the risk of property damage and/or serious or fatal injury, in an effort to help to keep you safe, here is a non-exhaustive list of practices with which you should comply:

- ONLY HAVE PROFESSIONALLY TRAINED PERSONNEL MOUNT AND BALANCE TIRES.
- Property damage and serious or fatal injury can also result from improper tire mounting and inflation procedures which can cause the tire beads to break with explosive force during installation of the tire on the wheel rim. This can also occur when tire size is not properly matched to the wheel's rim. Serious injury or damage can also occur if wheel rim and tire bead are not properly lubricated prior to installation or maximum tire pressure is exceeded when seating the tire bead on the rim.
- Never drive on tires that have less than 2/32nds of an inch of tread remaining; replace tires as soon as the tread reaches the tread wear indicators molded into the tread grooves of the tire which reveal when the tread depth remaining is 2/32nds of an inch.
- Proper tire inflation is essential. Under-inflation produces flexing of sidewalls and builds up heat to the point that premature tire failure may occur. Over-inflation can cause the tire to be more susceptible to impact damage, but do not reduce pressure when tires are hot.
- Check air pressure at least monthly when tires are "cold" a "cold" tire is one that has been stationary typically for a minimum of 2 hours or driven less than 2 miles. Use an accurate tire air pressure gauge.
- Never overload the tires. The maximum load capacity and maximum inflation pressure are molded into the sidewall of your tire. Overloading a tire will result in the build up of excessive heat, which can lead to early tire failure. Overloading a tire will render a tire ineligible for warranty.
- Avoid damaging objects (potholes, glass, rocks, curbs, etc.), which may cause internal tire damage. Continued use of a tire that has suffered internal damage (which may not be visible externally) can lead to serious/ dangerous tire failure.
- Inspection and the determination of the internal damage to a tire requires dismounting of the tire from the wheel and examination – all of which should be done only by a tire professional.
- Excessive speeds create heat buildup in a tire, leading to possible tire failure. "Excessive speed" is a speed that does not take into consideration the weight of the load/and or the condition of the road you are traveling on. Never travel above the legal posted limit and slow down to a proper speed accordingly.
- Properly load and distribute the weight of the load in your vehicle. Improper weight distribution can have adverse affects on the safety of the vehicle and the performance of the tires.

# SAILUN

ENHANCE / PERFORMANCE / ADVANCE



GOSAILUN.COM / 1-866-822-4968